

1A, 200V - 1000V Glass Passivated Bridge Rectifiers

FEATURES

- Glass passivated junction
- Ideal for automated placement
- Reliable low cost construction utilizing molded plastic technique
- High surge current capability
- UL Recognized File # E-326854
- Compliant to RoHS Directive 2011/65/EU and in accordance to WEEE 2002/96/EC
- Halogen-free according to IEC 61249-2-21 definition









MECHANICAL DATA

Case: Molded plastic body

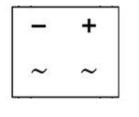
Molding compound, UL flammability classification rating 94V-0

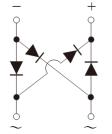
Moisture sensitivity level: level 1, per J-STD-020 Part no. with suffix "H" means AEC-Q101 qualified

Packing code with suffix "G" means green compound (halogen-free) **Terminal:** Matte tin plated leads, solderable per JESD22-B102

Meet JESD 201 class 2 whisker test **Polarity:** Polarity as marked on the body

Weight: 0.12 g (approximately)





MAXIMUM RATINGS AND ELECTRICAL CHARACTERISTICS (T _A =25°C unless otherwise noted)							
PARAMETER	SYMBOL	ABS2	ABS4	ABS6	ABS8	ABS10	Unit
Maximum repetitive peak reverse voltage	V_{RRM}	200	400	600	800	1000	V
Maximum RMS voltage	V_{RMS}	140	280	420	560	700	V
Maximum DC blocking voltage	V _{DC}	200	400	600	800	1000	V
Maximum average forward rectified current On glass-epoxy On aluminum substrate	I _{F(AV)}	0.8 1.0				А	
Peak forward surge current, 8.3 ms single half sine-wave superimposed on rated load	I _{FSM}	30				Α	
Rating for fusing (t<8.3ms)	l ² t	3.74				A ² s	
Maximum instantaneous forward voltage (Note 1) I _F = 0.4 A	V _F	0.95				V	
mum reverse current @ rated V_R T_J =25°C I_R 10 150			μΑ				
Typical thermal resistance	$R_{ hetaJL}$ $R_{ hetaJA}$	25 80				°C/W	
Operating junction temperature range	T _J	- 55 to +150				°C	
Storage temperature range	T _{STG}			- 55 to +150)		°C

Note 1: Pulse test with PW=300µs, 1% duty cycle



ORDERING INFORMATION					
PART NO.	PART NO. SUFFIX	PACKING CODE	PACKING CODE SUFFIX	PACKAGE	PACKING
ABSxx	Н	RE	6	ABS	1,000 / 7" Plastic reel
(Note 1, 2)	11	RG	g	ABS	5,000 / 13" Paper reel

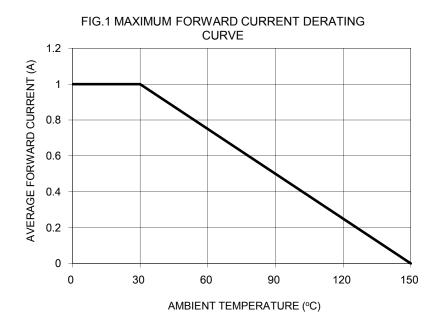
Note 1: "xx" defines voltage from 200V (ABS2) to 1000V (ABS10)

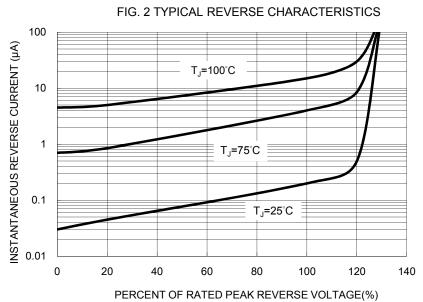
Note 2: Whole series with green compound

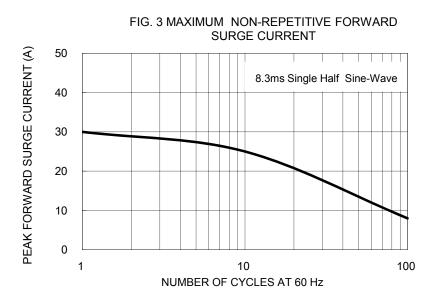
EXAMPLE					
PREFERRED P/N	PART NO.	PART NO. SUFFIX	PACKING CODE	PACKING CODE SUFFIX	DESCRIPTION
ABS8HREG	ABS8	П	RE	G	AEC-Q101 qualified Green compound

RATINGS AND CHARACTERISTICS CURVES

(T_A=25°C unless otherwise noted)







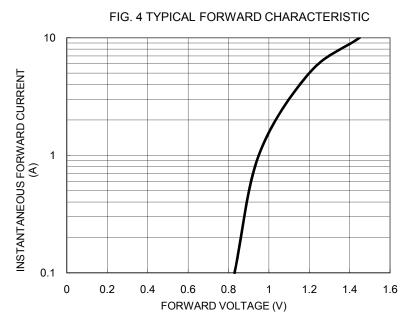
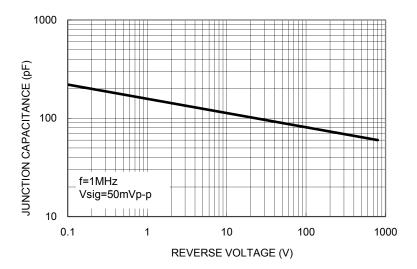


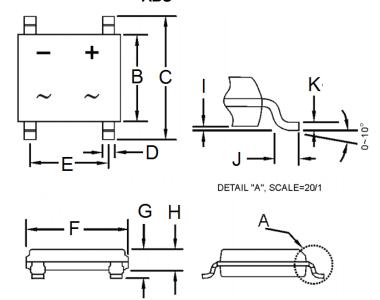


FIG. 5 TYPICAL JUNCTION CAPACITANCE



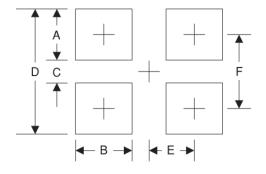
PACKAGE OUTLINE DIMENSIONS

ABS



DIM.	Unit (mm)		Unit (inch)		
DIIVI.	Min	Max	Min	Max	
В	4.30	4.50	0.169	0.177	
С	6.25	6.65	0.246	0.262	
D	0.60	0.70	0.024	0.028	
E	3.90	4.10	0.154	0.161	
F	4.90	5.10	0.193	0.200	
G	1.40	1.60	0.055	0.063	
Н	1.35	1.45	0.053	0.057	
I	0.05	0.15	0.002	0.006	
J	0.30	0.70	0.012	0.028	
K	0.15	0.25	0.006	0.010	

SUGGESTED PAD LAYOUT



Symbol	Unit (mm)	Unit (inch)
Α	1.5	0.059
В	0.9	0.035
С	4.22	0.166
D	7.22	0.284
E	2.05	0.081
F	5.72	0.225

MARKING DIAGRAM



= Specific Device Code P/N

YW = Date Code

= Factory Code



Notice

Specifications of the products displayed herein are subject to change without notice. TSC or anyone on its behalf, assumes no responsibility or liability for any errors or inaccuracies.

Information contained herein is intended to provide a product description only. No license, express or implied, to any intellectual property rights is granted by this document. Except as provided in TSC's terms and conditions of sale for such products, TSC assumes no liability whatsoever, and disclaims any express or implied warranty, relating to sale and/or use of TSC products including liability or warranties relating to fitness for a particular purpose, merchantability, or infringement of any patent, copyright, or other intellectual property right.

The products shown herein are not designed for use in medical, life-saving, or life-sustaining applications. Customers using or selling these products for use in such applications do so at their own risk and agree to fully indemnify TSC for any damages resulting from such improper use or sale.

Document Number: DS_D1410049 Version: L15