



Glass Passivated Rectifiers

FEATURES

- Glass passivated chip junction
- High efficiency, Low VF
- High current capability
- High surge current capability
- Low power loss
- Compliant to RoHS Directive 2011/65/EU and in accordance to WEEE 2002/96/EC
- Halogen-free according to IEC 61249-2-21 definition



DO-204AC (DO-15)





MECHANICAL DATA

Case: DO-204AC (DO-15)

Molding compound, UL flammability classification rating 94V-0

Base P/N with suffix "G" on packing code - green compound (halogen-free)

Base P/N with prefix "H" on packing code - AEC-Q101 qualified **Terminal:** Matte tin plated leads, solderable per JESD22-B102

Meet JESD 201 class 1A whisker test

with prefix "H" on packing code meet JESD 201 class 2 whisker test

Weight: 0.4g (approximately)

MAXIMUM RATINGS AND ELECTRICAL CHARACTERISTICS (T _A =25°ℂ unless otherwise noted)									
PARAMETER	SYMBOL	1N 5391G	1N 5392G	1N 5393G	1N 5395G	1N 5397G	1N 5398G	1N 5399G	UNIT
Maximum repetitive peak reverse voltage	V_{RRM}	50	100	200	400	600	800	1000	V
Maximum RMS voltage	V_{RMS}	35	70	140	280	420	560	700	V
Maximum DC blocking voltage	V_{DC}	50	100	200	400	600	800	1000	V
Maximum average forward rectified current	I _{F(AV)}				1.5				Α
Peak forward surge current, 8.3 ms single half sine-wave superimposed on rated load	I _{FSM}	50				Α			
Maximum instantaneous forward voltage (Note 1) @ 1.5 A	V _F	1	.1	1.0				V	
Maximum reverse current @ rated VR T_J =25 $^{\circ}$ C T_J =125 $^{\circ}$ C	I _R	5 100			μA				
Typical junction capacitance (Note 2)	Cj	15			pF				
Typical thermal resistance	$R_{\theta jA}$	65			°C/W				
Operating junction temperature range	TJ	- 55 to +150			οС				
Storage temperature range	T _{STG}	- 55 to +150					οС		

Note 1: Pulse test with PW=300 µs, 1% duty cycle

Note 2: Measured at 1 MHz and Applied Reverse Voltage of 4.0V D.C.

Document Number: DS_D1405013 Version: E14



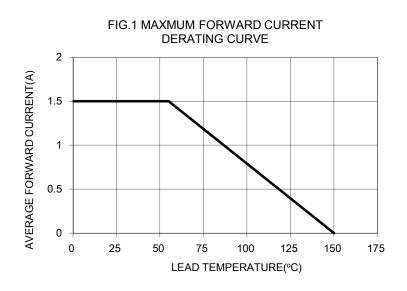
ORDERING INFORMATION						
PART NO.	AEC-Q101	PACKING CODE	GREEN COMPOUND	PACKAGE	PACKING	
	QUALIFIED		CODE			
4NI5200		A0		DO-15	1,500 / Ammo box	
1N539xG (Note 1)	Prefix "H"	R0	Suffix "G"	DO-15	3,500 / 13" Paper reel	
(Note 1)		B0		DO-15	1,000 / Bulk packing	

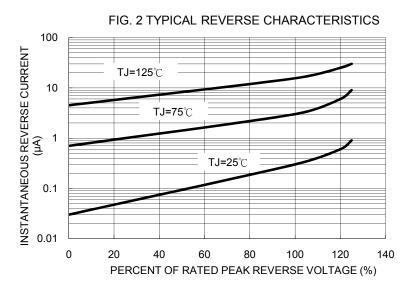
Note 1: "x" defines voltage from 50V (1N5391G) to 1000V (1N5399G)

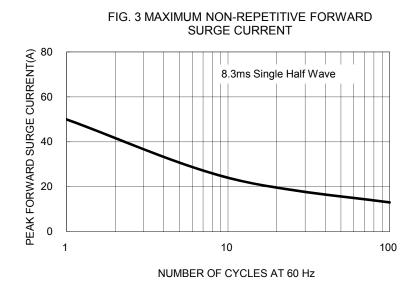
EXAMPLE							
PREFERRED P/N	PART NO.	AEC-Q101 QUALIFIED	PACKING CODE	GREEN COMPOUND CODE	DESCRIPTION		
1N5391G A0	1N5391G		A0				
1N5391G A0G	1N5391G		A0	G	Green compound		
1N5391GHA0	1N5391G	Н	A0		AEC-Q101 qualified		

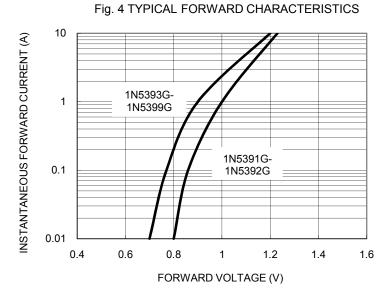
RATINGS AND CHARACTERISTICS CURVES

(TA=25°C unless otherwise noted)





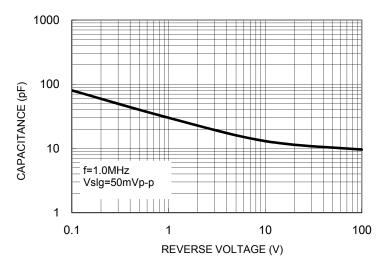




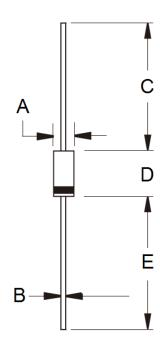
Document Number: DS_D1405013 Version: E14



FIG. 5 TYPICAL JUNCTION CAPACITANCE



PACKAGE OUTLINE DIMENSIONS



DIM.	Unit	(mm)	Unit (inch)			
	Min	Max	Min	Max		
Α	2.60	3.60	0.102	0.142		
В	0.70	0.90	0.028	0.035		
С	25.40	-	1.000	-		
D	5.80	7.60	0.228	0.299		
E	25.40	-	1.000	-		

MARKING DIAGRAM



P/N = Specific Device Code G = Green Compound

YWW = Date Code F = Factory Code





Notice

Specifications of the products displayed herein are subject to change without notice. TSC or anyone on its behalf, assumes no responsibility or liability for any errors inaccuracies.

Information contained herein is intended to provide a product description only. No license, express or implied,to any intellectual property rights is granted by this document. Except as provided in TSC's terms and conditions of sale for such products, TSC assumes no liability whatsoever, and disclaims any express or implied warranty, relating to sale and/or use of TSC products including liability or warranties relating to fitness for a particular purpose, merchantability, or infringement of any patent, copyright, or other intellectual property right.

The products shown herein are not designed for use in medical, life-saving, or life-sustaining applications. Customers using or seling these products for use in such applications do so at their own risk and agree to fully indemnify TSC for any damages resulting from such improper use or sale.

Document Number: DS_D1405013 Version: E14