# 1R5GU4G

# ULTRAFAST EFFICIENT GLASS PASSIVATED RECTIFIER

VOLTAGE: 550V CURRENT: 1.5A



## **FEATURE**

Low power loss Ultra-fast recovery time for high efficiency High temperature soldering guaranteed 250 °C/10sec/0.375″ lead length at 5 lbs tension

#### **MECHANICAL DATA**

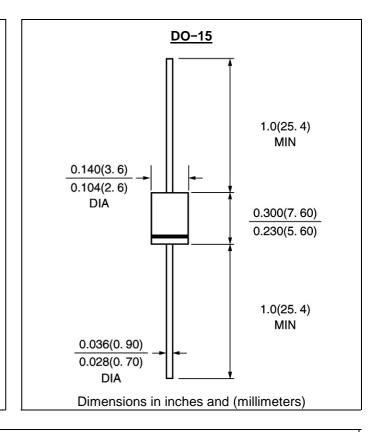
Terminal: Plated axial leads solderable per MIL-STD 202E, method 208C

Case: Molded with UL-94 Class V-0 recognized Flame

Retardant Epoxy

Polarity: color band denotes cathode

Mounting position: any



### MAXIMUM RATINGS AND ELECTRICAL CHARACTERISTICS

(single-phase, half -wave, 60HZ, resistive or inductive load rating at 25°C, unless otherwise stated)

	SYMBOL	1R5GU4G	units
Maximum Recurrent Peak Reverse Voltage	Vrrm	550	V
Maximum RMS Voltage	Vrms	385	V
Maximum DC blocking Voltage	Vdc	550	V
Maximum Average Forward Rectified Current 10mmlead length at Ta =35℃	If(av)	1.5	А
Peak Forward Surge Current 8.3ms single half sine-wave superimposed on rated load	Ifsm	60	А
Maximum Forward Voltage at Forward current 1.5A Peak	Vf	1.2	V
Maximum DC Reverse Current Ta =25°C	lr lr	10.0	μ <b>A</b>
at rated DC blocking voltage Ta =125℃	"	100.0	μА
Maximum Reverse Recovery Time (Note 1)	Trr	50	nS
Typical Thermal Resistance (Note 2)	R(ja)	60.0	°C/W
Storage and Operating Junction Temperature	Tstg,Tj	-50 to +150	$^{\circ}$

#### Note:

- 1. Reverse Recovery Condition If =0.5A, Ir =1.0A, Irr =0.25A
- 2. Thermal Resistance from Junction to Ambient at 3/8" lead length, P.C. Board Mounted

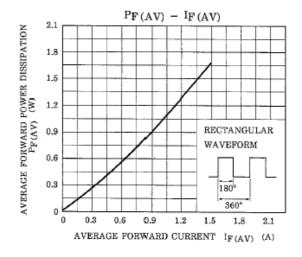
Rev.A5 www.gulfsemi.com

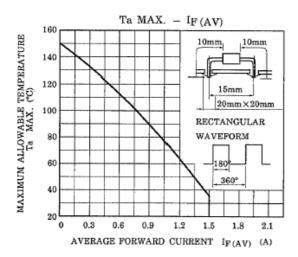
#### **RATINGS AND CHARACTERISTIC CURVES 1R5GU4G**

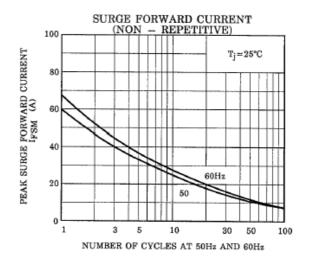
 $i_{\rm F} - v_{\rm F}$ 50 INSTANTANEOUS, FORWARD CURRENT

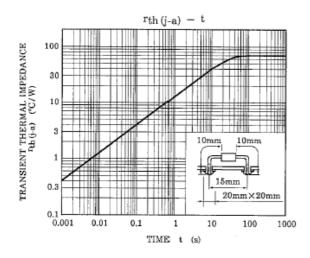
LF (A) 30 25 10 5 3 0.5 0.3 0.1 L 0.4 0.8 1.2 1.6 2.02.4 2.8 INSTANTANEOUS FORWARD VOLTAGE UF (V)

1









<sup>1</sup> Rev.A5 www.gulfsemi.com