# 2SJ534

## Silicon P Channel MOS FET High Speed Power Switching

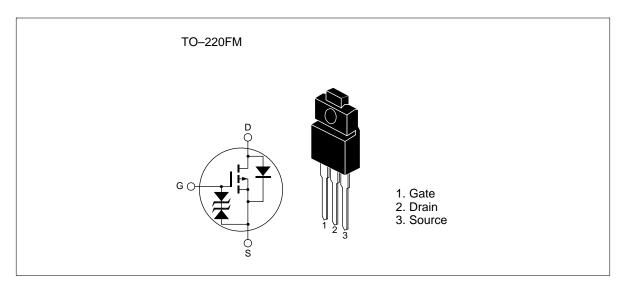
# **HITACHI**

ADE-208-589C (Z) 4th. Edition Jun 1998

#### **Features**

- Low on-resistance  $R_{DS(on)} = 0.050\Omega$  typ.
- Low drive current.
- 4V gate drive devices.
- High speed switching.

### **Outline**





## **Absolute Maximum Ratings** $(Ta = 25^{\circ}C)$

Item	Symbol	Ratings	Unit	
Drain to source voltage	V <sub>DSS</sub>	-60	V	
Gate to source voltage	$V_{GSS}$	±20	V	
Drain current	I <sub>D</sub>	<b>–18</b>	A	
Drain peak current	I Note1	<b>-</b> 72	A	
Body-drain diode reverse drain current	I <sub>DR</sub>	<b>–18</b>	A	
Avalanche current	I <sub>AP</sub> Note3	<b>–18</b>	A	
Avalanche energy	E <sub>AR</sub> Note3	27	mJ	
Channel dissipation	Pch Note2	30	W	
Channel temperature	Tch	150	°C	
Storage temperature	Tstg	-55 to +150	°C	

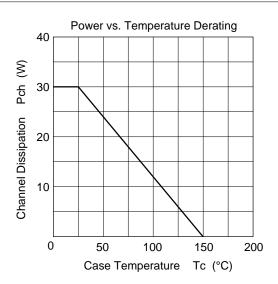
- Note: 1. PW  $\leq$  10 $\mu$ s, duty cycle  $\leq$  1 %
  - 2. Value at Tc = 25°C
  - 3. Value at Tch = 25°C, Rg  $\geq$  50  $\Omega$

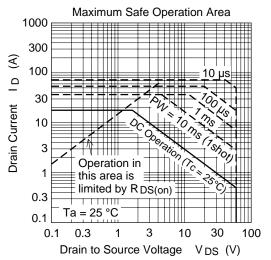
### **Electrical Characteristics** ( $Ta = 25^{\circ}C$ )

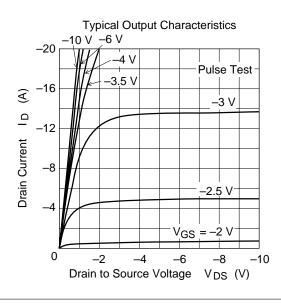
Item	Symbol	Min	Тур	Max	Unit	Test Conditions
Drain to source breakdown voltage	V <sub>(BR)DSS</sub>	-60	_	_	V	$I_{D} = -10 \text{mA}, \ V_{GS} = 0$
Gate to source breakdown voltage	$V_{(BR)GSS}$	±20	_	_	V	$I_{G} = \pm 100 \mu A, V_{DS} = 0$
Zero gate voltege drain current	I <sub>DSS</sub>	_		-10	μΑ	$V_{DS} = -60 \text{ V}, V_{GS} = 0$
Gate to source leak current	I <sub>GSS</sub>	_	_	±10	μΑ	$V_{GS} = \pm 16V, V_{DS} = 0$
Gate to source cutoff voltage	$V_{GS(off)}$	-1.0	_	-2.0	V	$I_{D} = -1 \text{mA}, \ V_{DS} = -10 \text{V}$
Static drain to source on state	R <sub>DS(on)</sub>	_	0.050	0.065	Ω	$I_{\rm D} = -9A, V_{\rm GS} = -10V^{\rm Note4}$
resistance	R <sub>DS(on)</sub>		0.070	0.110	Ω	$I_D = -9A$ , $V_{GS} = -4V^{Note4}$
Forward transfer admittance	y <sub>fs</sub>	10	16	_	S	$I_{\rm D} = -9A, V_{\rm DS} = -10V^{\rm Note4}$
Input capacitance	Ciss	_	1300	<u> </u>	pF	$V_{DS} = -10V$
Output capacitance	Coss		650	_	pF	$V_{GS} = 0$
Reverse transfer capacitance	Crss	_	180	_	pF	f = 1MHz
Turn-on delay time	t <sub>d(on)</sub>	_	14	<u> </u>	ns	$V_{GS} = -10V, I_{D} = -9A$
Rise time	t <sub>r</sub>	_	95	_	ns	$R_L = 3.33\Omega$
Turn-off delay time	t <sub>d(off)</sub>	_	190	_	ns	_
Fall time	t <sub>f</sub>	_	135	_	ns	_
Body-drain diode forward voltage	$V_{DF}$	_	-1.0	_	V	$I_F = -18A, V_{GS} = 0$
Body-drain diode reverse recovery time	t <sub>rr</sub>	_	70	_	ns	$I_F = -18A, V_{GS} = 0$ diF/ dt =50A/ $\mu$ s

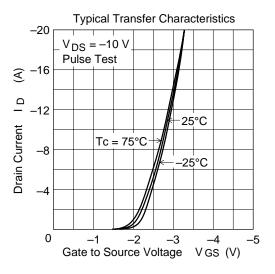
Note: 4. Pulse test

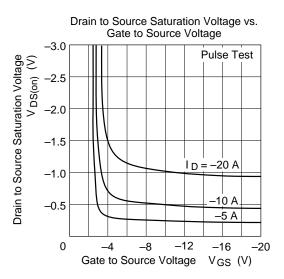
### **Main Characteristics**

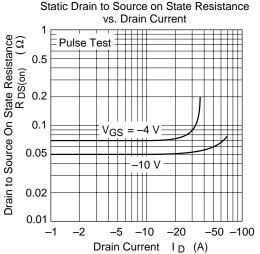


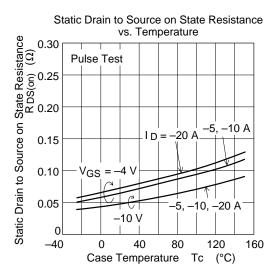


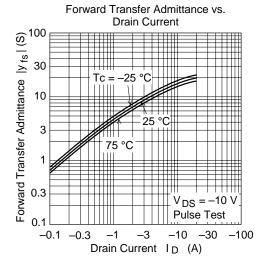


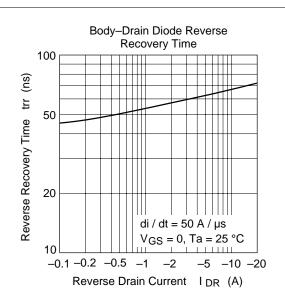


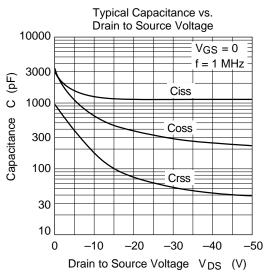


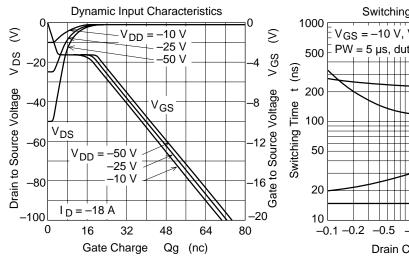


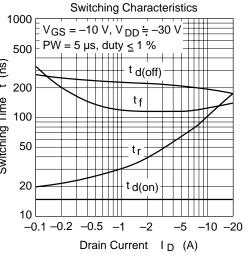


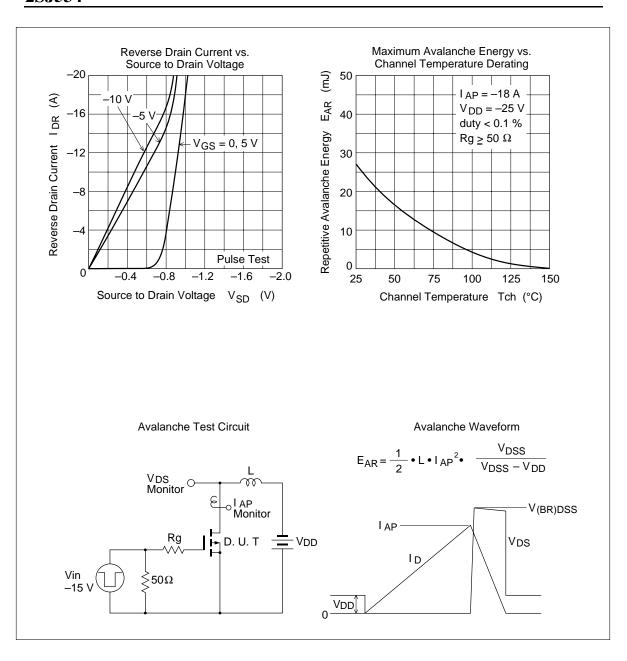


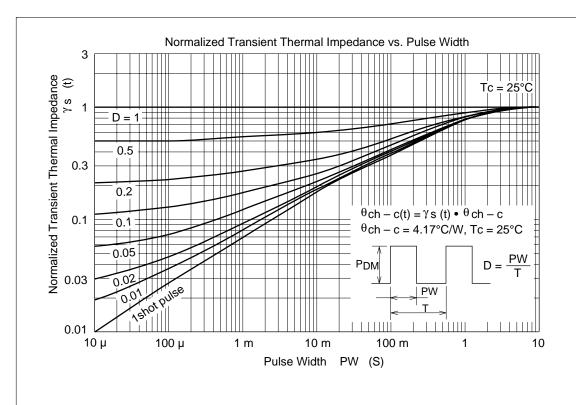


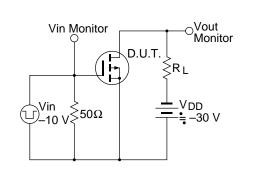




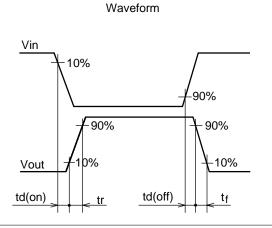






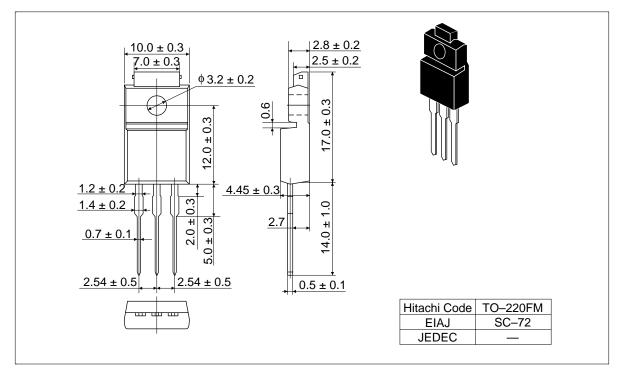


Switching Time Test Circuit



## **Package Dimensions**

Unit: mm



#### **Cautions**

- 1. Hitachi neither warrants nor grants licenses of any rights of Hitachi's or any third party's patent, copyright, trademark, or other intellectual property rights for information contained in this document. Hitachi bears no responsibility for problems that may arise with third party's rights, including intellectual property rights, in connection with use of the information contained in this document.
- 2. Products and product specifications may be subject to change without notice. Confirm that you have received the latest product standards or specifications before final design, purchase or use.
- 3. Hitachi makes every attempt to ensure that its products are of high quality and reliability. However, contact Hitachi's sales office before using the product in an application that demands especially high quality and reliability or where its failure or malfunction may directly threaten human life or cause risk of bodily injury, such as aerospace, aeronautics, nuclear power, combustion control, transportation, traffic, safety equipment or medical equipment for life support.
- 4. Design your application so that the product is used within the ranges guaranteed by Hitachi particularly for maximum rating, operating supply voltage range, heat radiation characteristics, installation conditions and other characteristics. Hitachi bears no responsibility for failure or damage when used beyond the guaranteed ranges. Even within the guaranteed ranges, consider normally foreseeable failure rates or failure modes in semiconductor devices and employ systemic measures such as failsafes, so that the equipment incorporating Hitachi product does not cause bodily injury, fire or other consequential damage due to operation of the Hitachi product.
- 5. This product is not designed to be radiation resistant.
- 6. No one is permitted to reproduce or duplicate, in any form, the whole or part of this document without written approval from Hitachi.
- 7. Contact Hitachi's sales office for any questions regarding this document or Hitachi semiconductor products.

# HTACHI

#### Hitachi, Ltd.

Semiconductor & Integrated Circuits.

Nippon Bldg., 2-6-2, Ohte-machi, Chiyoda-ku, Tokyo 100-0004, Japan Tel: Tokyo (03) 3270-2111 Fax: (03) 3270-5109

http:semiconductor.hitachi.com/

NorthAmerica URL Europe Asia (Singapore)

http://www.hitachi-eu.com/hel/ecg http://www.has.hitachi.com.sg/grp3/sicd/index.htm http://www.hitachi.com.tw/E/Product/SICD\_Frame.htm Asia (Taiwan) Asia (HongKong) http://www.hitachi.com.hk/eng/bo/grp3/index.htm

http://www.hitachi.co.jp/Sicd/indx.htm Japan

#### For further information write to:

Hitachi Semiconductor (America) Inc. 179 East Tasman Drive, San Jose,CA 95134 Tel: <1> (408) 433-1990 Fax: <1>(408) 433-0223 Hitachi Europe GmbH Electronic components Group Dornacher Stra§e 3 D-85622 Feldkirchen, Munich Germany Tel: <49> (89) 9 9180-0

Fax: <49> (89) 9 29 30 00 Hitachi Europe Ltd. Electronic Components Group.

Whitebrook Park Lower Cookham Road Maidenhead Berkshire SL6 8YA, United Kingdom

Tel: <44> (1628) 585000 Fax: <44> (1628) 778322 Hitachi Asia Pte. Ltd. 16 Collyer Quay #20-00 Hitachi Tower Singapore 049318 Tel: 535-2100 Fax: 535-1533

Hitachi Asia Ltd. Taipei Branch Office 3F, Hung Kuo Building. No.167, Tun-Hwa North Road, Taipei (105) Tel: <886> (2) 2718-3666 Fax: <886> (2) 2718-8180

Hitachi Asia (Hong Kong) Ltd. Group III (Electronic Components) 7/F., North Tower, World Finance Centre, Harbour City, Canton Road, Tsim Sha Tsui, Kowloon, Hong Kong Tel: <852> (2) 735 9218

Fax: <852> (2) 730 0281 Telex: 40815 HITEC HX

Copyright ' Hitachi, Ltd., 1999. All rights reserved. Printed in Japan.