# ABS1 THRU

#### SURFACE MOUNT FAST SWITCHING RECTIFIER

**REVERSE VOLTAGE** 50 to 1000 Volts

FORWARD CURRENT 1.0 Ampere

#### **FEATURES**

Glass passivated chip junction Ideal for surface mounted applications Low leakage High forward surge current capability High temperature soldering guaranteed:

#### **MECHANICAL DATA**

Case: Molded plastic body

260°C/10 seconds at terminals

Epoxy: UL94V-0 rate flame retardant

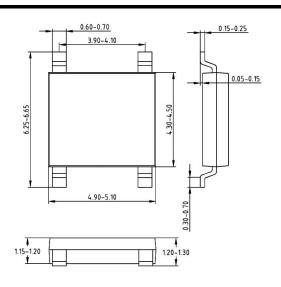
Polarity: Molded on body

Lead: Plated terminals solderable per MIL-STD-202E

method 208C

Weight: 0.003 ounce, 0.1 gram

#### **ABS**



#### **MAXIMUM RATINGS AND ELECTRICAL CHARACTERISTICS**

Ratings at 25°C ambient temperature unless otherwise specified, Dimensions in inches and (millimeters) Single phase, half wave, 60Hz, resistive or inductive load.

For capacitive load derate current by 20%

PARAMETER	SYMBOL	ABS1	ABS2	ABS3	ABS4	ABS6	ABS8	ABS10	UNIT
Maximum Recurrent Peak Reverse Voltage	V <sub>RRM</sub>	50	100	200	400	600	800	1000	V
Maximum RMS Voltage	V <sub>RMS</sub>	35	70	140	280	420	560	700	V
Maximum DC Blocking Voltage	V <sub>DC</sub>	50	100	200	400	600	800	1000	V
Maximum Average Forward Rectified Output Current, 0.06"(1.5mm) lead length at $T_L=90^{\circ}C$ (Note 2)	I <sub>(AV)</sub>				1.0				A
Peak Forward Surge Current, 8.3ms single half-sine-wave superimposed on rated load (JEDEC method)	İfsm				30				A
Rating for Fusing (t<8.3ms)	l <sup>2</sup> t	10							A <sup>2</sup> s
Maximum Instantaneous Forward Voltage drop Per Bridge element 1.0A	$V_{F}$	1.1							V
Maximum DC Reverse Current at $T_A$ =25 $^{\circ}$ C at Rated DC Blocking voltage $T_A$ =125 $^{\circ}$ C	<b>I</b> R	5 0.5							μΑ
									mA
Typical Junction Capacitance (Note 1)	CJ				25				pF
Typical Thermal Resistance (Note 2)	Rejc	40							°C/W
Operating and Storage Temperature Range	$T_J$ , $Tsrg$	-55 to +150							$^{\circ}$

1- Measured at 1.0MHz and applied reverse voltage of 4.0 Volts. 2- Unit mounted on P.C.B. with5.72mm×7.22mm copper pads.

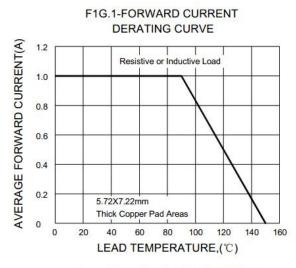
### Kingtronics® International Company

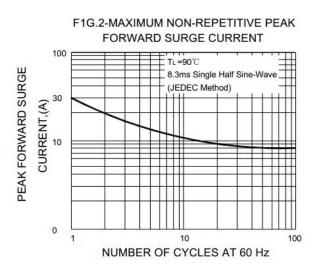
Tel: (852) 8106 7033 Fax: (852) 8106 7099 Website: www.kingtronics.com Email: info@kingtronics.com

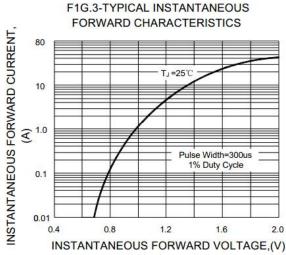
## Kingtronics®

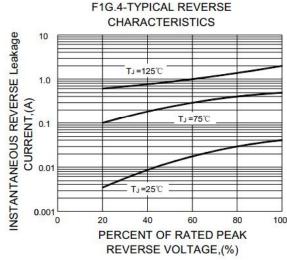
### ABS1 THRU ABS10

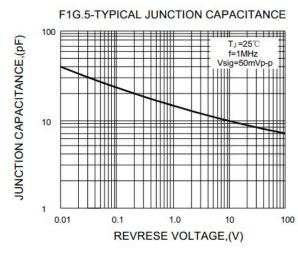
#### RATINGS AND CHARACTERISTIC CURVES

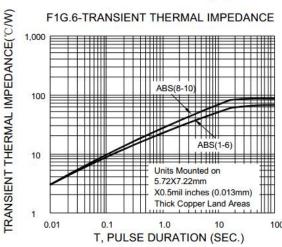












Note: Specifications are subject to change without notice.

#### Kingtronics® International Company

Website: www.kingtronics.com Email: info@kingtronics.com Tel: (852) 8106 7033 Fax: (852) 8106 7099