PRODUCTS

INDUSTRIAL SOLUTIONS

LITHIUM - Coin Type

Coin type lithium batteries are high energy, high reliability batteries for a variety of applications. The full 3 volts in these high energy density batteries is about twice that of conventional dry batteries.

Panasonic coin type lithium batteries are available in two types: poly-carbonmonofluoride lithium batteries (BR series) for uses that require extended reliability and safety, and manganese dioxide lithium batteries (CR series) for uses that require high voltage and strong load pulse characteristics.

The CR Lithium primary coin cells contain Perchlorate over the limit specified by the state legislature of California and are therefore subject to requirements in the California Code of Regulations, title 22, division 4.5: Chapter 33 – Best Management Practices for Perchlorate Materials.



Features:

- High voltage of 3 volts twice that of conventional dry batteries
- Extremely small self-discharge for long service and shelf life
- A wide operational temperature range
- Compact and lightweight; extremely high energy density per unit weight
- Very safe (poly-carbonmonofluoride lithium)
- Extremely strong load pulse characteristics (manganese dioxide lithium)
- Operating temperature range:

BR Coin Cells: -30°C ~ +80°C CR Coin Cells: -30°C ~ +60°C

Applications:

- Calculators
- Cameras
- Compact, low power consuming cordless applications
- Electronic translators
- Electronic watches (digital and analog)
- Memory back-up in all types of devices (with tab terminals)

Technic	Technical Data - Table 1 - (CF)n/LI: Poly-Carbon Monofluoride (BR)								
Model	Charac	etrical eteristics O°C)	Standard Load	Г	imension	s		Tak Configurations	
No.	Nominal Voltage (V)	*Nominal Capacity (mAh)	Continuous Drain (mA)	Diameter (mm)	Height (mm)	Weight (g)		Tab Configurations	
<u>BR1220</u>	3	35	0.03	12.5	2.00	0.7			
<u>BR1225</u>	3	48	0.03	12.5	2.50	0.8			
BR1632	3	120	0.03	16.0	3.20	1.5			
BR2032	3	190	0.03	20.0	3.20	2.5			
BR2325	3	165	0.03	23.0	2.50	3.2			
BR2330	3	255	0.03	23.0	3.00	3.2			
BR3032	3	500	0.03	30.0	3.20	5.5			
* Nominal ca	pacity show	vn is based c	on standard drain and	cut off volta	ige down to	2.0V at 20)°C.		

•	Technical Data - Table 2 - Mn0₂/LI:Manganese Dioxide (CR)								
	Model	Electrical Characteristics (20°C)		Standard Load	Dimensions			TILO C	
	No.	Nominal Voltage (V)	*Nominal Capacity (mAh)	Continuous Drain (mA)	Diameter (mm)	Height (mm)	Weight (g)		Tab Configurations
	<u>CR1025</u>	3	30	0.10	10.0	2.50	0.7		
	<u>CR1216</u>	3	25	0.10	12.5	1.60	0.7		

<u>CR1220</u>	3	35	0.10	12.5	2.00	1.2		
<u>CR1612</u>	3	40	0.10	16.0	1.20	0.8		7
<u>CR1616</u>	3	55	0.10	16.0	1.60	1.2		┫.
<u>CR1620</u>	3	75	0.10	16.0	2.00	1.3		7
<u>CR1632</u>	3	140	0.10	16.0	3.20	1.8		1
CR2016	3	90	0.10	20.0	1.60	1.6		7
CR2025	3	165	0.20	20.0	2.50	2.3		
CR2032	3	225	0.20	20.0	3.20	2.9		
CR2330	3	265	0.20	23.0	3.00	3.8		7
<u>CR2354</u>	3	560	0.20	23.0	5.40	5.8		7
<u>CR2412</u>	3	100	0.20	24.5	1.20	2.0		7
CR2450	3	620	0.20	24.5	5.00	6.3		7
<u>CR2477</u>	3	1000	0.20	24.5	7.70	10.5		7
CR3032	3	500	0.20	30.0	3.20	6.8		7
Note: Cells	are avai	lable in assor	ed on standard drai ted tab configuration e for additional info	ns.	ff voltage	down to 2	.0V at 20°C.	
Note: Cells Consult you	are avai ur local r	lable in assor	ted tab configuration	ns. rmation.				
Note: Cells Consult you	are availur local r	lable in assor	ted tab configuration for additional info	ns. rmation.	figuration	ons (BF		T
Note: Cells Consult you Technic Model	are availur local r al Data	lable in assor egional office a - Table	ted tab configuration of the for additional information of the following	ons. ormation. ab Conf	figuration Drawin	ons (BF		<u> </u>
Note: Cells Consult you Technic Model I BR1225/	are availur local ral Data	lable in assor egional office a - Table : 2 pin, horizor	ted tab configuration of the for additional information of the format of	ab Conf Description	figuration Drawin	ons (BF		
Note: Cells Consult you Technic Model I BR1225/	are availur local r al Data No. //IHC	lable in assoregional office a - Table 3 2 pin, horizor 2 pin, vertica	ted tab configuration of the for additional information of the formation o	ab Confine Description hole, (with in	figuration Drawin, insulation v	ons (BF		
Note: Cells Consult you Technic Model I BR1225/	are availur local ral Data No. //HC //UC	lable in assoregional office a - Table : 2 pin, horizor 2 pin, vertica 2 pin, horizor	ted tab configuration of the for additional information of the format of	ab Continue Description hole, (with in hole, (with hol	figuration Drawin, insulation valuation valuation valuation valuation valuation	ons (BF g n wrap) vrap) n wrap)	R Series)	
Note: Cells Consult you Technic Model 1 BR1225/ BR1632/ BR2032/	are availur local ral Data No. (1HC) (1VC) (1HF) (1GU)	a - Table : 2 pin, horizon 2 pin, horizon 2 pin, horizon 3 pin, horizon	ted tab configuration of the for additional information of the format of	ab Confidence of the confidenc	figuration Drawing in insulation valuation valuation to the insulation thout insulation the insu	ons (BF g n wrap) vrap) n wrap) ation wrap	R Series)	
Note: Cells Consult you Technic Model I BR1225/ BR1632/	are availur local ral Data No. (1HC) (1VC) (1HF) (1GU) (1HE)	a - Table 3 2 pin, horizon 2 pin, horizon 3 pin, horizon 2 pin, horizon	ted tab configuration of the for additional information of the format of	ab Continue Description hole, (with in hole, (with hol	figuration Drawin, insulation valuation valuation valuation to the control of the	ons (BF g n wrap) wrap) n wrap) ation wrap	R Series)	
Note: Cells Consult you Technic Model 1 BR1225/ BR1225/ BR1632/ BR2032/	are availur local ral Data No. 'IHC 'IVC 'IHF 'IGU 'IHE 'IVB	a - Table : 2 pin, horizon 2 pin, horizon 3 pin, horizon 2 pin, horizon	ted tab configuration of the for additional information of the format of	ab Continued to Description hole, (with in hole, (with	figuration Drawin, insulation valuation valuation valuation to the control of the	ons (BF g n wrap) wrap) n wrap) ation wrap	R Series)	
Note: Cells Consult you Technic Model 1 BR1225/ BR1632/ BR2032/ BR2032/ BR2032/	are availur local ral Data No. (1HC) (1HC) (1HF) (1GU) (1HE) (1VB) (1F2)	a - Table : 2 pin, horizon 2 pin, horizon 3 pin, horizon 2 pin, horizon	ted tab configuration of the for additional information of the formation o	ab Continue of Description hole, (with in hole, (with hole, (without n wrap))	figuration Drawing in insulation who insulation who insulation thout insulation to the insulation out insulation insulati	ons (BF g n wrap) vrap) n wrap) ation wrap ation wrap on wrap)	R Series)	
Note: Cells Consult you Technic Model 1 BR1225/ BR1632/ BR2032/ BR2032/ BR2032/ BR2032/	are availar local rall pata all Data No. Al	a - Table 3 2 pin, horizon 2 pin, horizon 3 pin, horizon 2 pin, thorizon 2 pin, thorizon 2 pin, thorizon 2 pin, thorizon	ted tab configuration of the for additional information of the format of	hole, (with hole, (without nowap)))	figuration Drawin, in insulation who insulation whout insulation to thout insulation to the insulation insulation insulation insulation insulation insulation.	ons (BF g n wrap) wrap) n wrap) ation wrap on wrap) n wrap)	R Series)	
Note: Cells Consult you Technic Model 1 BR1225/ BR1225/ BR1632/ BR2032/ BR2032/ BR2032/ BR2032/ BR2032/ BR2032/	are availur local rall Data No. (1HC) (1VC) (1HF) (1GU) (1HE) (1VB) (1F2) (1HC) (1HB)	a - Table 3 2 pin, horizon 2 pin, horizon 3 pin, horizon 2 pin, flat mo 2 pin, horizon 2 pin, horizon 2 pin, horizon	ted tab configuration of the for additional information of the format of	ab Continue of Description of Descri	figuration on Drawin, in insulation who insulation who insulation to the insulation of the insulation insulati	ons (BF g n wrap) wrap) n wrap) ation wrap on wrap) n wrap)	R Series)	
Note: Cells Consult you Technic Model 1 BR1225/ BR1225/ BR1632/ BR2032/ BR2032/ BR2032/ BR2032/ BR2325/	are availar local range and part and pa	lable in assoregional office a - Table ; 2 pin, horizor 2 pin, horizor 3 pin, horizor 2 pin, horizor 2 pin, vertica 2 pin, horizor 2 pin, tlat mo 2 pin, horizor 2 pin, vertica	ted tab configuration of the for additional information of the format of	ab Continue of Description of Descri	figuration Drawin, in insulation with insulation with insulation throughout insulation i	ons (BF g n wrap) vrap) ntion wrap on wrap) n wrap) ntion wrap on wrap)	R Series)	
Note: Cells Consult you Technic Model 1 BR1225/ BR1225/ BR1632/ BR2032/ BR2032/ BR2032/ BR2032/ BR2325/ BR2325/	are availar local ran loca	a - Table 3 2 pin, horizon 2 pin, horizon 3 pin, horizon 2 pin, horizon	ted tab configuration of the for additional information of the format of	ab Continue Description hole, (with in hole, (with hol	figuration Drawin, in insulation who insulation whout insulation to insulation the insulation hout insulation to insulation the insulation to insulation the insulation to insulation the insulation to insulation the insulation the insulation the insulation the insulation to insulation the in	ons (BF g n wrap) wrap) ntion wrap ation wrap on wrap) tion wrap) ation wrap ation wrap	R Series)	

2 pin, vertical mount, through hole, (with insulation wrap)

3 pin, vertical mount, through hole, (with insulation wrap)

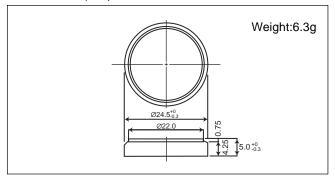
BR2330/1VC

BR2330/1GVF

Manganese Dioxide Lithium Coin Batteries: Individual Specifications

CR2450

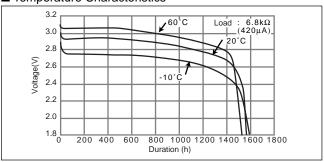
■ Dimensions(mm)



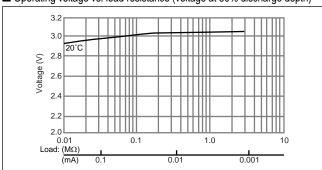
■ Specification

Nominal voltage (V)	3
Nominal capacity (mAh)	620
Continuous standard load (mA)	0.2
Operating temperature (C)	-30 ~ +60

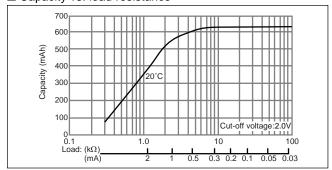
■ Temperature Characteristics



■ Operating voltage vs. load resistance (voltage at 50% discharge depth)

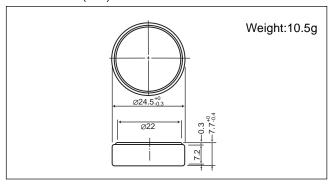


■ Capacity vs. load resistance



CR2477

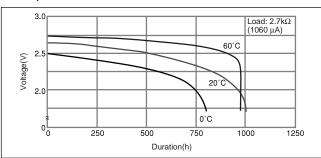
■ Dimensions(mm)



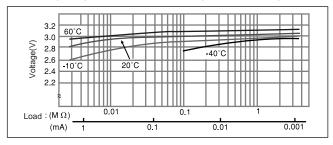
■ Specification

Nominal voltage (V)	3
Nominal capacity (mAh)	1,000
Continuous standard load (mA)	0.2
Operating temperature (C)	-30 ~ +60

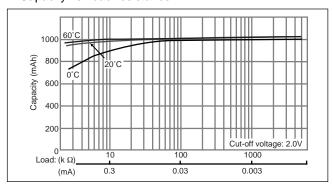
■ Temperature Characteristics



■ Operating voltage vs. load resistance (voltage at 50% discharge depth)



■ Capacity vs. load resistance



Coin Type Lithium Batteries

Manganese Dioxide Lithium Batteries (CR Series)



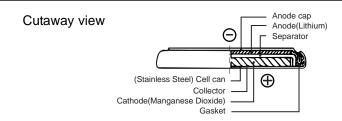




<u>Features</u>

As with the BR series of coin-type lithium batteries, these batteries feature a high energy density, and they were developed and commercialized via Panasonic's extensive experience and battery technology. These batteries have proven to be especially useful in equipment requiring relatively high currents.

Construction



Applications

Calculators Electronic watches (digital and analog)

Cameras Memory backup

Compact, low power consuming cordless appliances IC card

Note: Always confirm that the battery to be used is suitable for the intended application before purchase and/or use.



General Specifications

Model No.	Electrica	Electrical Characteristics (20°C)		Dimensions (mm)		Weight (g)	JIS	IEC
Model No.	Nominal Voltage (V)	*Nominal Capacity (mAh)	Continuous Drain (mA)	Diameter	Height	weight (g)	JIO	IEC
CR1025	3	30	0.1	10.0	2.5	0.7	CR1025	CR1025
CR1216	3	25	0.1	12.5	1.6	0.7	CR1216	CR1216
CR1220	3	35	0.1	12.5	2.0	1.2	CR1220	CR1220
CR1612	3	41	0.1	16.0	1.2	0.8	CR1620	-
CR1616	3	55	0.1	16.0	1.6	1.2	CR1616	CR1616
CR1620	3	75	0.1	16.0	2.0	1.3	-	CR1620
CR1632	3	140	0.1	16.0	3.2	1.8	-	-
CR2012	3	55	0.1	20.0	1.2	1.4	CR2012	CR2012
CR2016	3	90	0.1	20.0	1.6	1.6	CR2016	CR2016
CR2025	3	165	0.2	20.0	2.5	2.3	CR2025	CR2025
CR2032	3	225	0.2	20.0	3.2	2.9	CR2032	CR2032
CR2330	3	265	0.2	23.0	3.0	3.8	CR2330	CR2330
CR2354	3	560	0.2	23.0	5.4	5.8	CR2354	CR2354
CR2412	3	100	0.2	24.5	1.2	2.0	-	-
CR2450	3	620	0.2	24.5	5.0	6.3	CR2450	CR2450
CR2477	3	1000	0.2	24.5	7.7	10.5	-	-
CR3032	3	500	0.2	30.0	3.2	6.8	-	CR3032

^{*} Nominal capacity shown above is based on standard drain and cut off voltage down to 2.0V at 20°C



Poly-carbonmonofluoride (BR Series) and Manganese Dioxide (CR Series)

COIN CELL TAB CONFIGURATIONS

Model	Tab	Configuration				
Number	With Insulation Wrap	Diagram No.				
BR TYPE						
BR1220	/1HF	/1HE	1			
BR1220	/1VC	/1VB	2			
BR1225	/1HC	/1HB	3			
BR1225	/1VC		4			
BR1632	/1HF		5			
BR2032	/1HM		6			
BR2032		/1HG	7			
BR2032	/1HS	/1HSE	8			
BR2032	/1GUF	/1GU	9			
BR2032	/1HF	/1HE	10			
BR2032		/1VB	11			
BR2032	/1GVF	/1GV	12			
BR2032	/1F4		13			
BR2032	/1F2		14			
BR2325	/1HC	/1HB	15			
BR2325	/1VC		16			
BR2325		/1HG	17			
BR2325	/2HC		18			
BR2325		/1VG	19			
BR2330	/1HF	/1HE	20			
BR2330	/1GUF	/1GU	21			
BR2330	/1VC	/1VB	22			
BR2330	/1GVF	/1GV	23			
BR2330	/1F3		24			
BR2330	/1F4C		25			
BR3032	/1VC		26			
BR3032	/1F2		27			

Note: Refer to page 60 for BR "A" (High Temp) Tab configurations. Please contact Panasonic for requests on custom Tab configurations. Minimum order requirements may apply.

Model	Tab	Configuration				
Number	With Insulation Wrap	Diagram No.				
CR TYPE						
CR1220	/1HF	/1HE	1			
CR1220	/1VC	/1VB	2			
CR1616		/1F2	28			
CR1632	/1HF		29			
CR2016	/1F2		6			
CR2025	/1F2		30			
CR2032		/1HU3	31			
CR2032	/1VS1		32			
CR2032		/1HG	8			
CR2032	/1HS	/1HSE	9			
CR2032	/1GUF	/1GU	10			
CR2032	/1HF	/1HE	11			
CR2032		/1VB	12			
CR2032	/1GVF	/1GV	13			
CR2032	/1F4		14			
CR2032	/1F2		15			
CR2330	/1HF	/1HE	20			
CR2330	/1GUF	/1GU	21			
CR2330	/1VC	/1VB	22			
CR2330	/1GVF	/1GV	23			
CR2330	/1F3		24			
CR2330	/1F4C		25			
CR2354	/1HF	/1HE	33			
CR2354	/1GUF	/1GU	34			
CR2354	/1VC	/1VB	35			
CR2477	/1VC	/1VB	36			
CR2477	/1HF	/1HE	37			
CR2450	/H1A		38			
CR2450	/G1A		39			
CR3032	/1VC		26			
CR3032	/1F2		27			