

ROHS

Micro Commercial Components

Micro Commercial Components 20736 Marilla Street Chatsworth CA 91311

Phone: (818) 701-4933 Fax: (818) 701-4939 FR601 THRU FR607

# **Features**

- Halogen free available upon request by adding suffix "-HF"
- Lead Free Finish/RoHS Compliant(Note 1) ("P" Suffix designates RoHS Compliant. See ordering information)
- Epoxy meets UL 94 V-0 flammability rating
- Moisture Sensitivity Level 1
- Low Forward Voltage Drop
- High Current Capability
- Fast Switching Speed For High Efficiency

# **Maximum Ratings**

- Operating Temperature: -55°C to +150°C
  Storage Temperature: -55°C to +150°C
- MCC Device Maximum Maximum Maximum Catalog Marking Recurrent **RMS** DC Number Peak Reverse Voltage Blocking Voltage Voltage FR601 50V 35V 50V FR601 70V FR602 FR602 100V 100V FR603 FR603 200V 140V 200V FR604 400V FR604 400V 280V FR605 FR605 600V 420V 600V FR606 FR606 800V 560V 800V FR607 FR607 1000V 700V 1000V

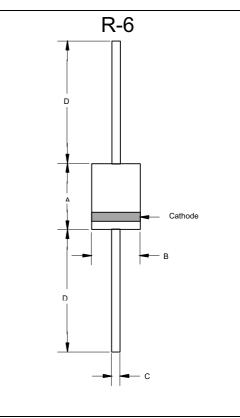
### Electrical Characteristics @ 25°C Unless Otherwise Specified

| Average Forward<br>Current | $I_{F(AV)}$      | 6 A   | T <sub>A</sub> = 55°C        |
|----------------------------|------------------|-------|------------------------------|
| Peak Forward Surge         | I <sub>FSM</sub> | 300A  | 8.3ms, half sine             |
| Current                    |                  |       |                              |
| Maximum                    |                  |       | $I_{FM} = 6.0A;$             |
| Instantaneous              | $V_{F}$          | 1.3V  | T <sub>A</sub> = 25°C        |
| Forward Voltage            |                  |       |                              |
| Maximum DC                 |                  |       |                              |
| Reverse Current At         | $I_R$            | 10μΑ  | T <sub>A</sub> = 25°C        |
| Rated DC Blocking          |                  | 150μΑ | T <sub>A</sub> = 55°C        |
| Voltage                    |                  | ,     |                              |
| Maximum Reverse            |                  |       |                              |
| Recovery Time              |                  |       |                              |
| FR601-604                  | $T_{rr}$         | 150ns | $I_F=0.5A, I_R=1.0A,$        |
| FR605                      |                  | 250ns | I <sub>rr</sub> =0.25A       |
| FR606-607                  |                  | 500ns |                              |
| Typical Junction           | C₁               | 150pF | Measured at                  |
| Capacitance                |                  |       | 1.0MHz, V <sub>R</sub> =4.0V |

<sup>\*</sup>Pulse Test: Pulse Width 300µsec, Duty Cycle 1%

Notes: 1. High Temperature Solder Exemption Applied, see EU Directive Annex Notes 7.

# 6 Amp Fast Recovery Rectifier 50 to 1000 Volts



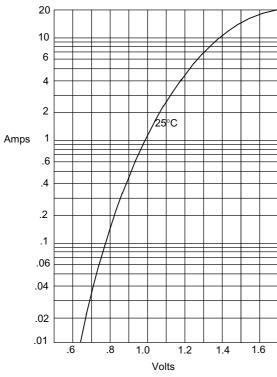
| DIMENSIONS |        |      |       |      |      |  |  |
|------------|--------|------|-------|------|------|--|--|
|            | INCHES |      | ММ    |      |      |  |  |
| DIM        | MIN    | MAX  | MIN   | MAX  | NOTE |  |  |
| Α          | .340   | .360 | 8.60  | 9.10 |      |  |  |
| В          | .340   | .360 | 8.60  | 9.10 |      |  |  |
| С          | .048   | .052 | 1.20  | 1.30 |      |  |  |
| D          | 1.000  |      | 25.40 |      |      |  |  |
|            |        |      |       |      |      |  |  |

## FR601 thru FR607

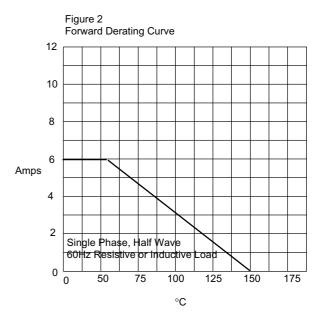
 $\cdot M \cdot C \cdot C \cdot$ 

**Micro Commercial Components** 



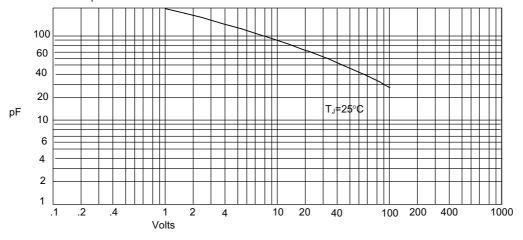


Instantaneous Forward Current - Amperes*versus* Instantaneous Forward Voltage - Volts



Average Forward Rectified Current - Amperes/ersus Ambient Temperature -°C



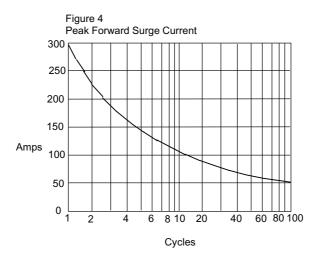


Junction Capacitance - pF*versus* Reverse Voltage - Volts

## FR601 thru FR607

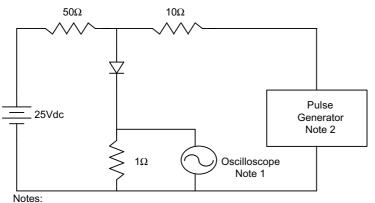
# ·M·C·C·

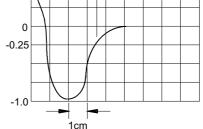
Micro Commercial Components



Peak Forward Surge Current - Amperes*versus* Number Of Cycles At 60Hz - Cycles

Figure 5
Reverse Recovery Time Characteristic And Test Circuit Diagram





+0.5A

Set Time Base for 20/100ns/cm

- 1. Rise Time = 7ns max.
- Input impedance = 1 megohm, 22pF
- 2. Rise Time = 10ns max.
- Source impedance = 50 ohms
- 3. Resistors are non-inductive



### **Micro Commercial Components**

### **Ordering Information:**

| Device         | Packing                       |  |
|----------------|-------------------------------|--|
| Part Number-TP | Tape&Reel: 500pcs/Reel        |  |
| Part Number-AP | Ammo Packing: 450pcs/Ammo Box |  |
| Part Number-BP | Bulk: 4.8Kpcs/Carton          |  |

Note: Adding "-HF" suffix for halogen free, eg. Part Number-TP-HF

### \*\*\*IMPORTANT NOTICE\*\*\*

**Micro Commercial Components Corp.** reserves the right to make changes without further notice to any product herein to make corrections, modifications, enhancements, improvements, or other changes. **Micro Commercial Components Corp.** does not assume any liability arising out of the application or use of any product described herein; neither does it convey any license under its patent rights, nor the rights of others. The user of products in such applications shall assume all risks of such use and will agree to hold **Micro Commercial Components Corp.** and all the companies whose products are represented on our website, harmless against all damages.

### \*\*\*LIFE SUPPORT\*\*\*

MCC's products are not authorized for use as critical components in life support devices or systems without the express written approval of Micro Commercial Components Corporation.

### \*\*\*CUSTOMER AWARENESS\*\*\*

Counterfeiting of semiconductor parts is a growing problem in the industry. Micro Commercial Components (MCC) is taking strong measures to protect ourselves and our customers from the proliferation of counterfeit parts. MCC strongly encourages customers to purchase MCC parts either directly from MCC or from Authorized MCC Distributors who are listed by country on our web page cited below. Products customers buy either from MCC directly or from Authorized MCC Distributors are genuine parts, have full traceability, meet MCC's quality standards for handling and storage. MCC will not provide any warranty coverage or other assistance for parts bought from Unauthorized Sources. MCC is committed to combat this global problem and encourage our customers to do their part in stopping this practice by buying direct or from authorized distributors.