

HER3001PT - HER3008PT

30A HIGH EFFICIENCY GLASS PASSIVATED RECTIFIER

Features

- Glass Passivated Die Construction
- Ultra-Fast Switching
- High Current Capability
- Low Reverse Leakage Current
- High Surge Current Capability
- Plastic Material has UL Flammability Classification 94V-O

Mechanical Data

Case: Molded Plastic

Terminals: Plated Leads Solderable per

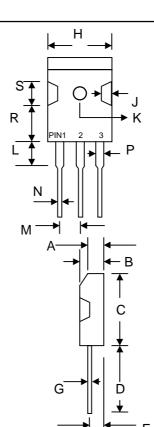
MIL-STD-750, Method 2026

Polarity: See Diagram

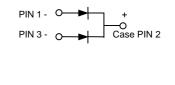
Weight: 5.6 grams (approx.)

Mounting Position: Any

Marking: Type Number



TO-3P						
Dim	Min Max					
Α	3.20	3.50				
В	4.59	5.16				
С	20.80	21.30				
D	19.70	20.20				
E	2.10	2.40				
G	0.51	0.76				
Н	15.90	16.40				
J	1.70	2.70				
K	3.10 Ø	3.30 Ø				
L	3.50	4.51				
M	5.20	5.70				
N	1.12	1.22				
Р	2.90	3.30				
R	11.70	12.80				
S 4.30 Typical						
All Dimensions in mm						



Maximum Ratings and Electrical Characteristics @TA=25°C unless otherwise specified

Single Phase, half wave, 60Hz, resistive or inductive load. For capacitive load, derate current by 20%.

Characteristic	Symbol	HER 3001PT	HER 3002PT	HER 3003PT	HER 3004PT	HER 3005PT	HER 3006PT	HER 3007PT	HER 3008PT	Unit
Peak Repetitive Reverse Voltage Working Peak Reverse Voltage DC Blocking Voltage	VRRM VRWM VR	50	100	200	300	400	600	800	1000	V
RMS Reverse Voltage	VR(RMS)	35	70	140	210	280	420	560	700	٧
Average Rectified Output Current @T _C = 100°C	lo	30							Α	
Non-Repetitive Peak Forward Surge Current 8.3ms Single half sine-wave superimposed on rated load (JEDEC Method)	IFSM	300					Α			
Forward Voltage @I _F = 15A	VFM	1.0 1.3 1.7			V					
	lкм	M 10 500				μA				
Reverse Recovery Time (Note 1)	trr	50 80				nS				
Typical Junction Capacitance (Note 2)	Cj	175 145				•	pF			
Operating and Storage Temperature Range	Тj, Tsтg	-55 to +150					°C			

Note: 1. Measured with IF = 0.5A, IR = 1.0A, IRR = 0.25A. See figure 5.

2. Measured at 1.0 MHz and applied reverse voltage of 4.0V D.C.

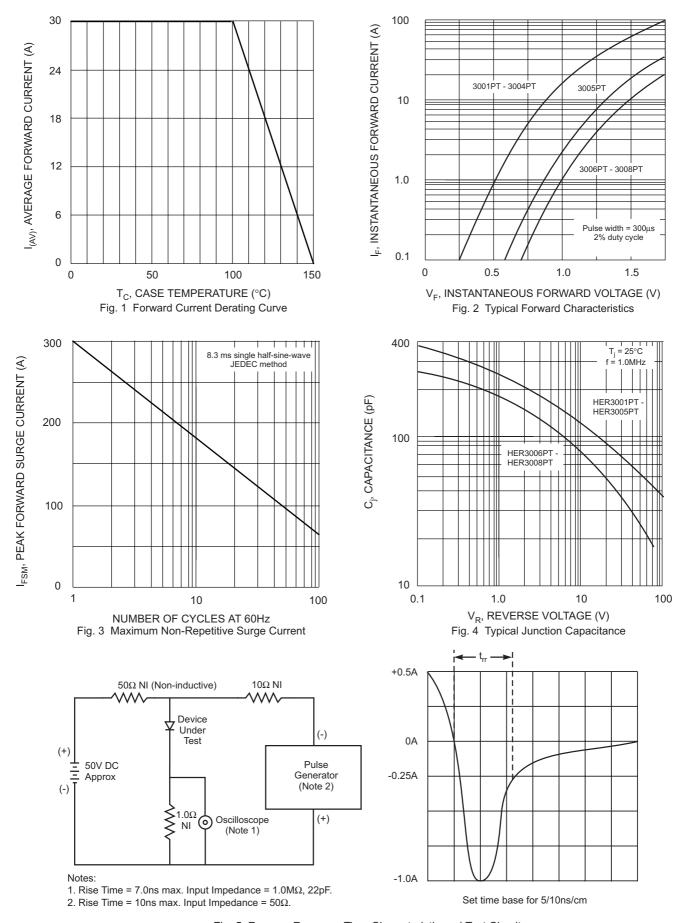


Fig. 5 Reverse Recovery Time Characteristic and Test Circuit

ORDERING INFORMATION

Product No.	Package Type	Shipping Quantity
HER3001PT	TO-3P	30 Units/Tube
HER3002PT	TO-3P	30 Units/Tube
HER3003PT	TO-3P	30 Units/Tube
HER3004PT	TO-3P	30 Units/Tube
HER3005PT	TO-3P	30 Units/Tube
HER3006PT	TO-3P	30 Units/Tube
HER3007PT	TO-3P	30 Units/Tube
HER3008PT	TO-3P	30 Units/Tube

Shipping quantity given is for minimum packing quantity only. For minimum order quantity, please consult the Sales Department.

Won-Top Electronics Co., Ltd (WTE) has checked all information carefully and believes it to be correct and accurate. However, WTE cannot assume any responsibility for inaccuracies. Furthermore, this information does not give the purchaser of semiconductor devices any license under patent rights to manufacturer. WTE reserves the right to change any or all information herein without further notice.

WARNING: DO NOT USE IN LIFE SUPPORT EQUIPMENT. WTE power semiconductor products are not authorized for use as critical components in life support devices or systems without the express written approval.

Won-Top Electronics Co., Ltd.

No. 44 Yu Kang North 3rd Road, Chine Chen Dist., Kaohsiung, Taiwan

Phone: 886-7-822-5408 or 886-7-822-5410

Fax: 886-7-822-5417 Email: sales@wontop.com Internet: http://www.wontop.com

We power your everyday.