

Data Sheet March 1999 File Number 4653

# Radiation Hardened Programmable Low Power Op Amp

The HS-3530ARH is a Low Power Operational Amplifier which is an internally compensated monolithic device offering a wide range of performance specifications. Parameters such as power dissipation, slew rate, bandwidth, noise and input DC parameters are programmed by selecting an external resistor or current source. Supply voltages as low as  $\pm 3 V$  may be used with little degradation of AC performance. The HS-3530ARH has been specifically designed to meet exposure to space radiation environments. Operation from -55°C to 125°C is guaranteed.

A major advantage of the HS-3530ARH is that operating characteristics remain virtually constant over a wide supply range ( $\pm 3V$  to  $\pm 15V$ ), allowing the amplifier to offer maximum performance in almost any system, including battery operated equipment. A primary application for this device is in active filtering and conditioning for a wide variety of signals that differ in frequency and amplitude. Also, by modulating the set current, it can be used for designs such as current controlled oscillators/modulators, sample and hold circuits and variable active filters.

# **Specifications**

Specifications for Rad Hard QML devices are controlled by the Defense Supply Center in Columbus (DSCC). The SMD numbers listed below must be used when ordering.

**Detailed Electrical Specifications for the HS-3530ARH** are contained in SMD 5962-95687. A "hot-link" to the DSCC website is provided on our homepage for downloading the document.

www.intersil.com/spacedefense/newsafclasst.asp

The Intersil Quality Management Plan, listing all screening operations, is available on our website.

www.intersil.com/quality/manuals.asp

# **Ordering Information**

ORDERING NUMBER	PART NUMBER	TEMP. RANGE (°C)
5962F9568701QGA	HS2-3530ARH-8	-55 to 125
5962F9568701VGA	HS2-3530ARH-Q	-55 to 125
5962F9568701VXC	HS9-3530ARH-Q	-55 to 125
5962F9568701V9A	HS0-3530ARH-Q	-55 to 125
NA	HS2-3530ARH/Proto	-55 to 125
NA	HS9-3530ARH/Proto	-55 to 125

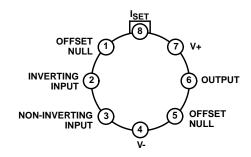
## **Features**

•	Radiation Performance - Gamma Dose
•	Wide Range AC Programming - Slew Rate
•	Wide Range DC Programming - Power Supply Range $\dots \pm 3.0 \text{V}$ to $\pm 15 \text{V}$
•	Supply Current
•	Output Current 0.25mA to 2.5mA
•	Quiescent Power 4.8mW (Max)

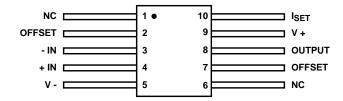
- Dielectrically Isolated Device Islands
- Short Circuit Protection
- Full -55°C to 125°C Military Temperature Range

# **Pinouts**

HS2-3530ARH (CAN), MACY1-X8 TOP VIEW



#### HS9-3530ARH (FLATPACK), CDFP3-F10 TOP VIEW



# Die Characteristics

#### **DIE DIMENSIONS:**

 $1720\mu m\ x\ 1390\mu m\ x\ 533\mu m\ \pm 25.4\mu m$  (68 mils x 55 mils x 21 mils  $\pm 1$  mil)

## **INTERFACE MATERIALS**

#### **GLASSIVATION**

Type: Silox (SiO<sub>2</sub>) Thickness: 8.0kA ±1.0kA

#### **TOP METALLIZATION**

Type: AlSiCu

Thickness: 16.0kA ±2kA

#### SUBSTRATE:

Radiation Hardened Silicon Gate, Dielectric Isolation

#### **BACKSIDE FINISH:**

Silicon

#### ASSEMBLY RELATED INFORMATION

#### SUBSTRATE POTENTIAL:

Unbiased (DI)

#### ADDITIONAL INFORMATION

#### **WORST CASE CURRENT DENSITY:**

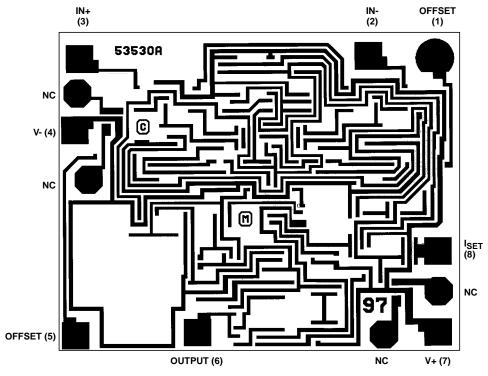
 $<2.0 \times 10^{5} \text{ A/cm}^{2}$ 

## TRANSISTOR COUNT:

49

# **Metallization Mask Layout** Pin Numbers shown are for the Can Package

# HS-3530ARH



All Intersil semiconductor products are manufactured, assembled and tested under ISO9000 quality systems certification.

Intersil semiconductor products are sold by description only. Intersil Corporation reserves the right to make changes in circuit design and/or specifications at any time without notice. Accordingly, the reader is cautioned to verify that data sheets are current before placing orders. Information furnished by Intersil is believed to be accurate and reliable. However, no responsibility is assumed by Intersil or its subsidiaries for its use; nor for any infringements of patents or other rights of third parties which may result from its use. No license is granted by implication or otherwise under any patent or patent rights of Intersil or its subsidiaries.

For information regarding Intersil Corporation and its products, see web site www.intersil.com

# Sales Office Headquarters

#### NORTH AMERICA

Intersil Corporation
P. O. Box 883, Mail Stop 53-204
Melbourne, FL 32902
TEL: (321) 724-7000

TEL: (321) 724-7000 FAX: (321) 724-7240

# **EUROPE**

Intersil SA Mercure Center 100, Rue de la Fusee 1130 Brussels, Belgium TEL: (32) 2.724.2111 FAX: (32) 2.724.22.05

#### ASIA

Intersil (Taiwan) Ltd. 7F-6, No. 101 Fu Hsing North Road Taipei, Taiwan Republic of China TEL: (886) 2 2716 9310 FAX: (886) 2 2715 3029