



V. 6

2000 Volt and 3000 Volt PIN Diodes

Features

- Reverse Voltage up to 3000 Volts
- ♦ 25 Ampere Current Rating
- ♦ Designed for HF, Multi-Throw Kilowatt Switches
- ♦ Low Loss, Low Distortion
- Rugged, Hermetically Sealed Packaging
- Convenient Solder Lug Attachment
- Low Magnetic Parts for MRI

Description

M/A-COM's Kilovolt PIN diodes utilize modern semiconductor and packaging technology that assures low loss, low distortion, and reliable performance in multi-kilowatt switch applications at frequencies as low as 1 MHz. The semiconductor chips employed have low resistance, high power dissipation and very high stand-off voltage capability. Kilovolt PIN diodes employ ultra high resistively, long carrier lifetime, float zone silicon intrinsic material onto which P+ and N+ regions are deposited using an epitaxial process specifically designed at M/A-COM for high voltage PIN diodes. This process results in better preservation of the intrinsic carrier lifetime and superior junctions in comparison to the conventional double diffused process. The processing of the I-region width is tightly controlled using modern lapping techniques. Kilovolt PIN diode chips utilize M/A-COM's proprietary cermachip glass passivation. The hard glass covers all exposed junction and intrinsic region surfaces. This results in a hermetically sealed, passivated chip that has been accepted in many hi-rel military programs.

Applications

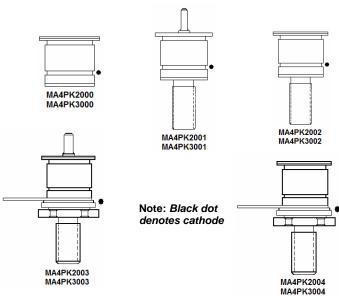
M/A-COM's Kilovolt PIN diodes are designed for use as high power switching elements in multi-kilowatt HF and VHF applications. These PIN diodes have been extensively characterized for their electrical and thermal properties to assure predictable low loss, high power handling, and low distortion performance. Some typical applications are as follows:

- Filter Switches
- Antenna Couplers
- Power Amplifier By-pass Switches
- MRI Switches

 $KILOVOLT^{TM}$ is a trademark of M/A-COM, Inc.

M/A-COM Inc. and its affiliates reserve the right to make changes to the products or information contained herein without notice. *M/A-COM* makes no warranty, representation or guarantee regarding the suitability of its products for any particular purpose, nor does *M/A-COM* assume any liability whatsoever arising out of the use or application of any products or information.

Package Outlines



Applications

The metal-ceramic packages were developed specifically for the Kilovolt PIN diode series. The packages are designed to withstand extremely high voltages and currents and to be compatible with industry standard semiconductor chip and RF circuitry. These packages meet the environmental requirements of MIL-STD-202 and MIL-STD750. The PIN diode chip is bonded to the package and the anode strap is bonded to the chip at temperatures exceeding 300°C. The anode strap has a unique, large cross-sectional area design allowing for high current capability. The packages are sealed using a projection welding technique in an inert environment. Kilovolt PIN diodes are available with a solder lug on the anode electrode to allow for a convenient and reliable wrap-around wire connection.

Diode Part Numbers and Associated Packages

2000 Volts	3000 Volts	Package Type
MA4PK2000	MA4PK3000	Pill
MA4PK2001	MA4PK3001	Threaded Stud & Solder Lug
MA4PK2002	MA4PK3002	Threaded Stud Only
MA4PK2003	MA4PK3003	Insulated Threaded Stud & Solder Lug
MA4PK2004	MA4PK3004	Insulated Threaded Stud Only

- North America Tel: 800.366.2266 / Fax: 978.366.2266
- Europe Tel: 44.1908.574.200 / Fax: 44.1908.574.300
- Asia/Pacific Tel: 81.44.844.8296 / Fax: 81.44.844.8298





MA4PK2000, 3000 2000 Volt and 3000 Volt KILOVOLT™ Series **PIN Diodes** V. 6

ABSOLUTE MAXIMUM	RATINGS	MAXIMUM POWER DISSIPATION @ T _{CASE} = 25°C		
Operating and Storage Temp.	-65°C to +175°C	MA4PK2001 MA4PK2002	50 Watts	
Installation Temperature	250°C/30 Seconds	MA4PK2003, MA4PK2004	37.5 Watts	
Instantaneous Reverse Voltage	Voltage Rating	MA4PK3001 MA4PK3002	75 Watts	
Forward Current (RF and DC)	25 Amperes	MA4PK3003 MA4PK3004	50 Watts	

ELECTRICAL SPECIFICATIONS @ T_A = 25°C

PARAMETER	CONDITION	MA4PK2000 Series	MA4PK3000 Series	
Reverse Voltage (Max) V _R			3000 Volts	
Series Resistance (Max) R _S	F = 4 MHz, I = 0.5 A	0.20 Ω	0.25 Ω	
Series Resistance (Typ.)	F = 1.0 -100 MHz, I = 0.5 A	0.10 Ω	0.15 Ω	
Total Capacitance (Max)	F = 1 MHz, V = 100 V	3.2 pF	4.0 pF	
Parallel Resistance (Typ.) R _P	F =100 MHz, V = 0 V	5Κ Ω	10Κ Ω	
Carrier Lifetime (Min) T _L	IF = 10 mA	10 μs	20 μs	
Forward Voltage (Max) V _F	IF = 1 A	1.2 V	1.2 V	
Thermal Resistance (Max)		3°C/W (Stud) 4°C/W (Ins Stud)	2°C/W (Stud) 3°C/W (Ins Stud)	
I-Region Width (Nom)		200 μM	325 µM	

Specifications Subject to Change Without Notice.

the products or information contained herein without notice. M/A-COM makes no warranty, representation or guarantee regarding the suitability of its products for any particular purpose, nor does M/A-COM as-

sume any liability whatsoever arising out of the use or application of

M/A-COM Inc. and its affiliates reserve the right to make changes to

any products or information.

• North America Tel: 800.366.2266 / Fax: 978.366.2266

• Europe Tel: 44.1908.574.200 / Fax: 44.1908.574.300

• Asia/Pacific Tel: 81.44.844.8296 / Fax: 81.44.844.8298





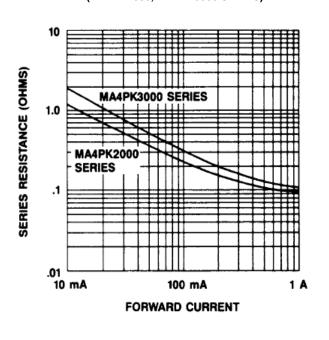
V. 6

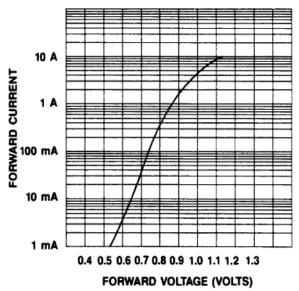
2000 Volt and 3000 Volt PIN Diodes

Typical Performance Curves

SERIES RESISTANCE vs. CURRENT FREQUENCY AT 100 MHz (MA4PK2000, MA4PK3000 SERIES)

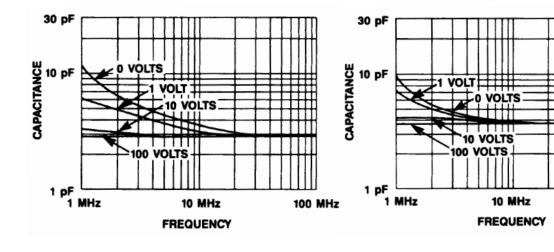
DC FORWARD VOLTAGE vs. FORWARD CURRENT (MA4PK2000, MA4PK3000 SERIES)





REVERSE BIAS CAPACITANCE vs. FREQUENCY AND REVERSE VOLTAGE (MA4PK2000 SERIES)

REVERSE BIAS CAPACITANCE vs. FREQUENCY AND REVERSE VOLTAGE (MA4PK3000 SERIES)



M/A-COM Inc. and its affiliates reserve the right to make changes to the products or information contained herein without notice. M/A-COM makes no warranty, representation or guarantee regarding the suitability of its products for any particular purpose, nor does M/A-COM assume any liability whatsoever arising out of the use or application of any products or information.

- North America Tel: 800.366.2266 / Fax: 978.366.2266
- Europe Tel: 44.1908.574.200 / Fax: 44.1908.574.300
- Asia/Pacific Tel: 81.44.844.8296 / Fax: 81.44.844.8298

Visit: www.macom.com for additional data sheets and product information.

100 MHz



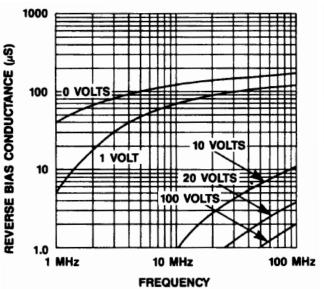


V. 6

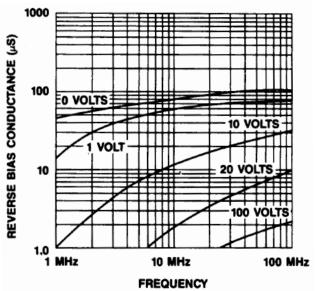
2000 Volt and 3000 Volt PIN Diodes

Typical Performance Curves

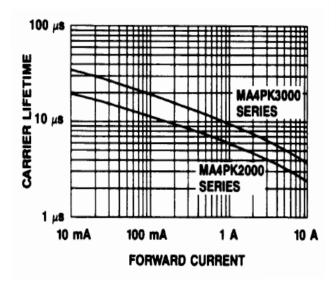
REVERSE BIAS CONDUCTANCE vs. FREQUENCY AND REVERSE VOLTAGE (MA4PK2000 SERIES)



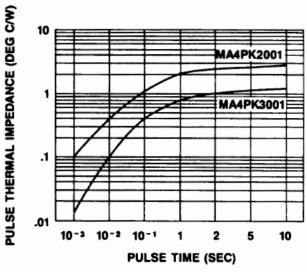
REVERSE BIAS CONDUCTANCE vs. FREQUENCY AND REVERSE VOLTAGE (MA4PK3000 SERIES)



CARRIER LIFETIME vs. FORWARD CURRENT



PULSED THERMAL RESISTANCE



M/A-COM Inc. and its affiliates reserve the right to make changes to the products or information contained herein without notice. M/A-COM makes no warranty, representation or guarantee regarding the suitability of its products for any particular purpose, nor does M/A-COM assume any liability whatsoever arising out of the use or application of any products or information.

- North America Tel: 800.366.2266 / Fax: 978.366.2266
- Europe Tel: 44.1908.574.200 / Fax: 44.1908.574.300
- Asia/Pacific Tel: 81.44.844.8296 / Fax: 81.44.844.8298

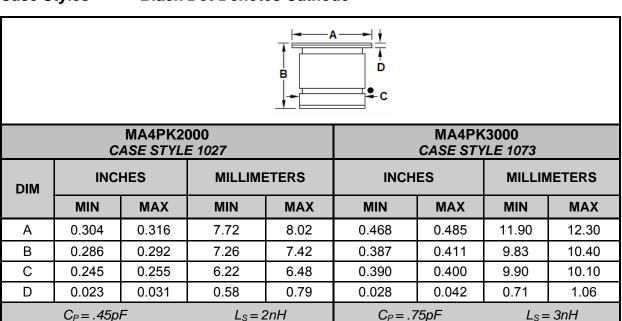


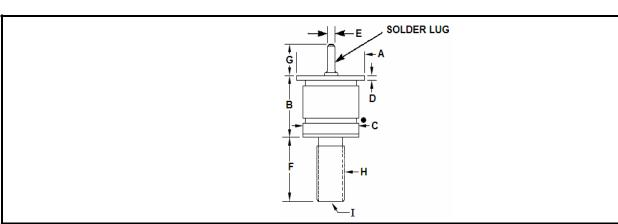


2000 Volt and 3000 Volt PIN Diodes

MA4PK2000, 3000 KILOVOLT™ Series v. 6

Case Styles ● Black Dot Denotes Cathode





MA4PK2001 CASE STYLE 1082						MA4PI CASE ST		
DIM	INCHES MILLIMETERS		INCHES		MILLIMETERS			
DIIVI	MIN	MAX	MIN	MAX	MIN	MAX	MIN	MAX
Α	0.304	0.316	7.72	8.02	0.468	0.485	11.90	12.30
В	0.286	0.292	7.26	7.42	0.387	0.411	9.83	10.40
С	0.245	0.255	6.22	6.48	0.390	0.400	9.90	10.10
D	0.023	0.031	0.58	0.79	0.028	0.042	0.71	1.06
Е	0.060	0.065	1.52	1.65	0.060	0.065	1.52	1.65
F	0.281	0.305	7.14	7.75	0.425	0.445	10.80	11.30
G	0.190	0.205	4.83	5.21	0.190	0.205	4.83	5.21
Н	H 6-40 UNF-3A			10-32 UNF-2A				
I	.072 SPLINE X .070 DP			.050 SLOT X .060 DP				
$C_{P}=45pF$ $I_{S}=2pH$		C _P =	75nF	/ s = :	3nH			

ity of its products for any particular purpose, nor does *M*/*A*-*COM* assume any liability whatsoever arising out of the use or application of any products or information.

M/A-C

TEL 01.44.044.0290 / Fax. 01.44.044.0290

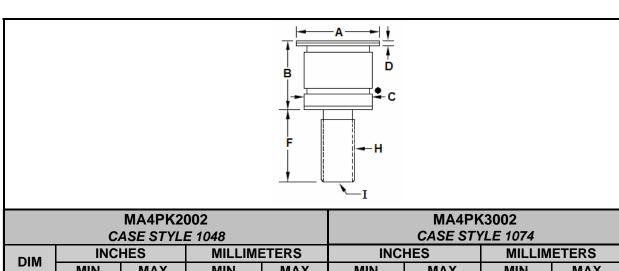




V. 6

2000 Volt and 3000 Volt **PIN Diodes**

Case Styles Black Dot Denotes Cathode



	C	ASE STYL			CASE STYLE 1074			
DIM		HES	MILLIM	ETERS	INCHES			
DIM	MIN	MAX	MIN	MAX	MIN	MAX	MIN	MAX
Α	0.304	0.316	7.72	8.02	0.468	0.485	11.90	12.30
В	0.286	0.292	7.26	7.42	0.387	0.411	9.83	10.40
С	0.245	0.255	6.22	6.48	0.390	0.400	9.90	10.10
D	0.023	0.031	0.58	0.79	0.028	0.042	0.71	1.06
F	0.281	0.305	7.14	7.75	0.425	0.445	10.80	11.30
Н	H 6-40 UNF-3A				10-32 U	NF-2A		
I	.072 SPLINE X .070 DP				.050 SLOT	X .060 DP		
	$C_P = .45pF$ $L_S = 2nH$			2nH	$C_P = 0$	75pF	L ₀ = 3	BnH

- North America Tel: 800.366.2266 / Fax: 978.366.2266
- **Europe** Tel: 44.1908.574.200 / Fax: 44.1908.574.300
- Asia/Pacific Tel: 81.44.844.8296 / Fax: 81.44.844.8298

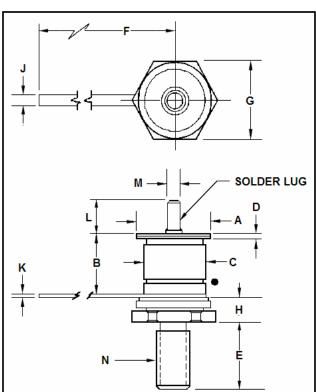




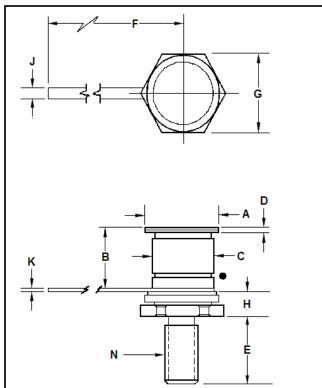
V. 6

2000 Volt and 3000 Volt PIN Diodes

Case Styles ● Black Dot Denotes Cathode



	MA4PK2003 CASE STYLE 1080						
	INC	HES	MILLI	METERS			
DIM	MIN	MAX	MIN	MAX			
Α	.304	.316	7.72	8.02			
В	.254	.270	6.45	6.86			
С	.245	.255	6.22	6.48			
D	.023	.031	0.58	0.79			
Е	.221	.252	5.61	6.40			
F	.780	.790	19.8	20.1			
G	.245	.255	6.22	6.48			
Н	.128	.137	3.25	3.48			
J	.120	.130	3.05	3.30			
K	.007	.009	0.18	0.23			
L	.190	.205	4.83	5.21			
М	.060	.065	1.52	1.65			
N	6-32 UNF-3A						
C _{GND}	$C_{GND} = 1.1 pF$ $C_P = .45 pF$ $L_S = 2 nH$						



WA4PK2004							
	CASE STYLE 1038						
DIM	INCI	HES	MILLIMETERS				
	MIN	MAX	MIN	MAX			
Α	.304	.316	7.72	8.02			
В	.254	.270	6.45	6.86			
С	.245	.255	6.22	6.48			
D	.023	.031	0.58	0.79			
Е	.221	.252	5.61	6.40			
F	.780	.790	19.8	20.1			
G	.245	.255	6.22	6.48			
Н	.128	.137	3.25	3.48			
J	.120	.130	3.05	3.30			
K	.007	.009	0.18	0.23			
N	6-32 UNF-3A						
$C_{GND} = 1.1pF$ $C_P = .45pF$ $L_S = 2nH$							

MA ADIZOGA

M/A-COM Inc. and its affiliates reserve the right to make changes to the products or information contained herein without notice. M/A-COM makes no warranty, representation or guarantee regarding the suitability of its products for any particular purpose, nor does M/A-COM assume any liability whatsoever arising out of the use or application of any products or information.

- North America Tel: 800.366.2266 / Fax: 978.366.2266
- Europe Tel: 44.1908.574.200 / Fax: 44.1908.574.300
- Asia/Pacific Tel: 81.44.844.8296 / Fax: 81.44.844.8298

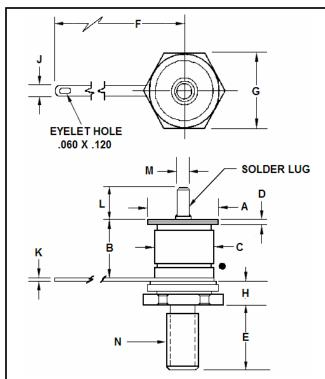


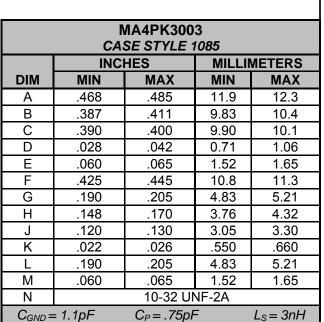


V. 6

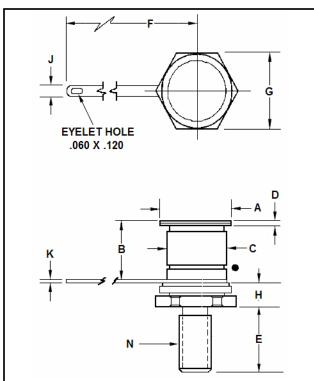
2000 Volt and 3000 Volt **PIN Diodes**

Case Styles Black Dot Denotes Cathode





 $L_S = 3nH$



MA4PK3004 CASE STYLE 1075						
	INC	HES	MILLIMETERS			
DIM	MIN	MAX	MIN	MAX		
Α	.468	.485	11.9	12.3		
В	.387	.411	9.83	10.4		
С	.390	.400	9.90	10.1		
D	.028	.042	0.71	1.06		
Е	.060	.065	1.52	1.65		
F	.425	.445	10.8	11.3		
G	.190	.205	4.83	5.21		
Н	.148	.170	3.76	4.32		
J	.120	.130	3.05	3.30		
K	.022	.026	.550	.660		
N 10-32 UNF-2A						
$C_{GND} = 1.1 pF$ $C_P = .75 pF$ $L_S = 3 nH$						

M/A-COM Inc. and its affiliates reserve the right to make changes to the products or information contained herein without notice. M/A-COM makes no warranty, representation or guarantee regarding the suitability of its products for any particular purpose, nor does M/A-COM assume any liability whatsoever arising out of the use or application of any products or information.

- North America Tel: 800.366.2266 / Fax: 978.366.2266
- Europe Tel: 44.1908.574.200 / Fax: 44.1908.574.300
- Asia/Pacific Tel: 81.44.844.8296 / Fax: 81.44.844.8298