

MBR2040CT THRU MBR20200CT

20A High Power Schottky Barrier Rectifiers

■ Features

- · Low power loss, high efficiency.
- High current capability, low forward voltage drop.
- · High surge capability.
- Guardring for overvoltage protection.
- Ultra high-speed switching.
- Silicon epitaxial planar chip, metal silicon junction.
- Suffix "G" indicates Halogen-free part, ex.MBR2040CTG.
- Lead-free parts meet environmental standards of MIL-STD-19500 /228

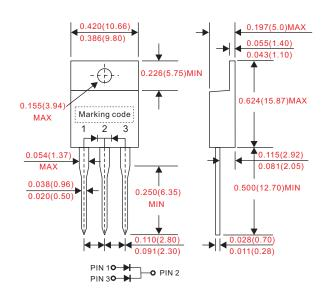
■ Mechanical data

- Epoxy: UL94-V0 rated flame retardant.
- Case: JEDEC TO-220AB molded plastic body over passivated chip.
- Lead : Axial leads, solderable per MIL-STD-202, Method 208 guranteed.
- Polarity: Color band denotes cathode end.
- Mounting Position : Any.
- Weight: Approximated 2.25 gram.

■ Maximum ratings and electrical characteristics

Outline

TO-220AB



Dimensions in inches and (millimeters)

Rating at 25° C ambient temperature unless otherwise specified. Single phase, half wave, 60Hz, resistive or inductive load. For capacitive load, derate current by 20%.

Parameter	Conditions	Symbol	MIN.	TYP.	MAX.	UNIT
Forward rectified current	See Fig.1	Io			20	Α
Forward surge current	8.3ms single half sine-wave superimposed on rate load (JEDEC method)	I _{FSM}			150	А
Barrana	$V_R = V_{RRM} T_A = 25^{\circ}C$				0.1	mA
Reverse current	$V_R = V_{RRM} T_A = 125^{\circ}C$	I _R			10	
Diode junction capacitance	f=1MHz and applied 4V DC reverse voltage	C		150		pF
Thermal resistance	Junction to ambient	R _{eJA}		30		°C/W
Storage temperature		T _{STG}	-55		+175	°C

Symbol	Marking code	Max. repetitive peak reverse voltage V _{RRM} (V)	Max. RMS voltage V _{RMS} (V)	Max. DC blocking voltage $V_{_{\mathbb{R}}}(V)$	Max. forward voltage @10A, $T_A = 25^{\circ}C$ $V_F(V)$	Max. forward voltage @10A, $T_A = 125^{\circ}C$ $V_F(V)$	Operating temperature T _J (°C)	
MBR2040CT	MBR2040CT	40	28	40	0.70	0.57		
MBR2045CT	MBR2045CT	45	31.5	45	0.70	0.57		
MBR2060CT	MBR2060CT	60	42	60	0.70	-55 ~ +150		
MBR2065CT	MBR2065CT	65	45.5	65	0.79	0.70		
MBR20100CT	MBR20100CT	100	70	100	0.81	0.71		
MBR20150CT	MBR20150CT	150	105	150	0.87	0.77	-55 ~ +175	
MBR20200CT	MBR20200CT	200	140	200	0.90	0.80	-55~+175	
				•				

Document ID : DS-11K57 Issued Date : 2010/05/05 Revised Date : 2012/05/31

Revision: C1



MBR2040CT THRU MBR20200CT

20A High Power Schottky Barrier Rectifiers

■ Rating and characteristic curves

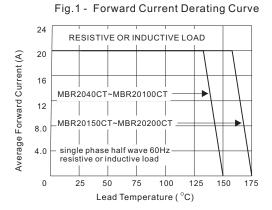


Fig. 3.1 - Instantaneous Forward

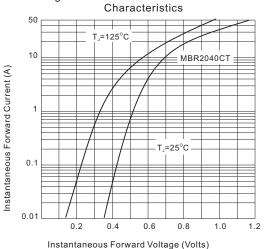


Fig. 3.3 - Instantaneous Forward

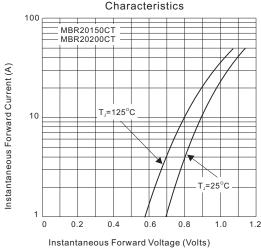


Fig. 2 - Maximum Non-Repetitive Peak

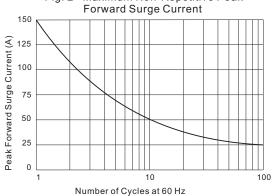


Fig. 3.2 - Instantaneous Forward

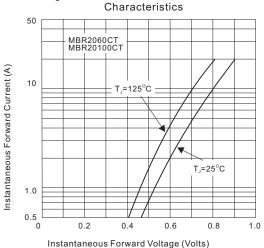
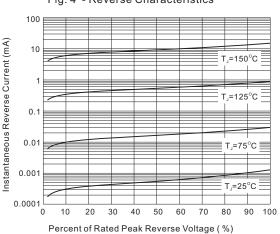


Fig. 4 - Reverse Characteristics



Document ID: DS-11K57 Issued Date: 2010/05/05 Revised Date: 2012/05/31

Revision: C1



MBR2040CT THRU MBR20200CT

20A High Power Schottky Barrier Rectifiers

- CITC reserves the right to make changes to this document and its products and specifications at any time without notice.
- Customers should obtain and confirm the latest product information and specifications before final design, purchase or use.
- CITC makes no warranty, representation or guarantee regarding the suitability of its products for any particular purpose, nor does CITC assume any liability for application assistance or customer product design.
- CITC does not warrant or accept any liability with products which are purchased or used for any unintended or unauthorized application.
- No license is granted by implication or otherwise under any intellectual property rights of CITC.
- CITC products are not authorized for use as critical components in life support devices or systems without express written approval of CITC.

http://www.citcorp.com.tw/

Tel:886-3-5600628

Fax:886-3-5600636

Add:Rm. 3, 2F., No.32, Taiyuan St., Zhubei City, Hsinchu County 302, Taiwan (R.O.C.)

Document ID : DS-11K57 Issued Date : 2010/05/05 Revised Date : 2012/05/31

Revision: C1