



Micro Commercial Components

Micro Commercial Components 20736 Marilla Street Chatsworth CA 91311

Phone: (818) 701-4933 Fax: (818) 701-4939

MBRL2045CT

Features

- · High surge forward current capability
- Low Power loss, High efficiency
- Marking: type number
- Halogen free available upon request by adding suffix "-HF"
- Lead Free Finish/RoHS Compliant(Note 1) ("P" Suffix designates RoHS Compliant. See ordering information)
- Epoxy meets UL 94 V-0 flammability rating
- Moisture Sensitivity Level 1

Maximum Ratings

- Operating Temperature: -55°C to +150°C
- Storage Temperature: -55°C to +150°C
- Maximum Thermal Resistance Junction to Case : 2.0°C/W

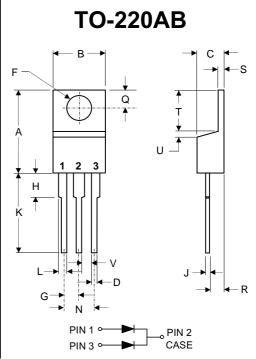
MCC	Maximum	Maximum	Maximum
Catalog	Recurrent	RMS	DC
Number	Peak Reverse	Voltage	Blocking
	Voltage		Voltage
MBRL2045CT	45V	31.5V	45V

Electrical Characteristics @ 25°C Unless Otherwise Specified

Average Forward Current	$I_{F(AV)}$	20 A	T _C = 90°C
Peak Forward Surge Current	I _{FSM}	150A	8.3ms, half sine
Current Squared Time	l²t	94 A ² S	1ms≤t<8.3ms Tj=25℃,Rating of per diode
Maximum Instantaneous Forward Voltage	V_{F}	.52V	I _{FM} = 10A; T _A =25°C
Peak Reverse Current	I _R	0.2mA 20mA	T _A = 25°C T _A = 100°C

Notes:1.High Temperature Solder Exemption Applied, see EU Directive Annex 7.

20 Amp Low VF Schottky Barrier Rectifier 45 Volts



DIMENSIONS							
	INCHES		MM				
DIM	MIN	MAX	MIN	MAX	NOTE		
Α	.560	.625	14.22	15.88			
В	.380	.429	9.65	10.90			
C	.140	.200	3.56	5.10			
D	.020	.045	0.51	1.14			
F	.131	.170	3.34	4.31	Ø		
Ð	.079	.121	2.01	3.07			
Τ		.250		6.35			
J	.011	.025	0.28	0.64			
K	.500	.580	12.70	14.73			
٦	.045	.060	1.14	1.52			
Ν	.158	.242	4.02	6.14			
Q	.087	.135	2.22	3.43			
R	.080	.126	2.04	3.19			
S	.045	.055	1.14	1.39			
Т	.230	.270	5.84	6.86			
С		.050		1.27			
V	.045		1.15		Ī		



■ Characteristics(Typical)

FIG1:Forward Current Derating Curve

28.0 24.0 20.0 16.0 TC measure oint IN DC 12.0 • 8.0 4.0 0 150 50 100 Tc(°C)

FIG2:Surge Forward Current Capadility

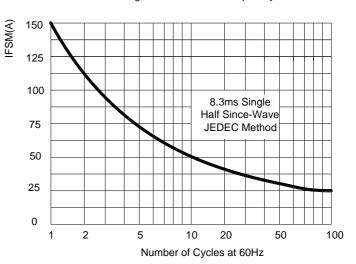


FIG3:Instantaneous Forward Voltage

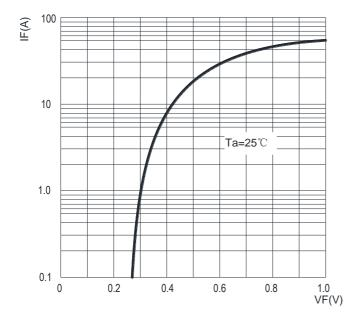
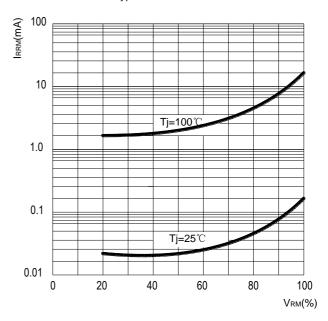


FIG4:Typical Reverse Characteristics





Ordering Information

Device	Packing
(Part Number)-BP	Bulk;1Kpcs/Box

Note: Adding "-HF" suffix for halogen free, eg. Part Number-BP-HF

IMPORTANT NOTICE

Micro Commercial Components Corp. reserves the right to make changes without further notice to any product herein to make corrections, modifications, enhancements, improvements, or other changes. **Micro Commercial Components Corp.** does not assume any liability arising out of the application or use of any product described herein; neither does it convey any license under its patent rights, nor the rights of others. The user of products in such applications shall assume all risks of such use and will agree to hold **Micro Commercial Components Corp.** and all the companies whose products are represented on our website, harmless against all damages.

LIFE SUPPORT

MCC's products are not authorized for use as critical components in life support devices or systems without the express written approval of Micro Commercial Components Corporation.

CUSTOMER AWARENESS

Counterfeiting of semiconductor parts is a growing problem in the industry. Micro Commercial Components (MCC) is taking strong measures to protect ourselves and our customers from the proliferation of counterfeit parts. MCC strongly encourages customers to purchase MCC parts either directly from MCC or from Authorized MCC Distributors who are listed by country on our web page cited below. Products customers buy either from MCC directly or from Authorized MCC Distributors are genuine parts, have full traceability, meet MCC's quality standards for handling and storage. MCC will not provide any warranty coverage or other assistance for parts bought from Unauthorized Sources. MCC is committed to combat this global problem and encourage our customers to do their part in stopping this practice by buying direct or from authorized distributors.