RoHS Reach Halogen Free Pb Free



## MHQ0603P1N3BTD25

Applications	Automotive Grade	
Feature	AEC-Q200 AEC-Q200  Multilayer  Non-Mag Core Non-Magnetic Core (Dielectric Ceramic)  Super High Q Super High Q	
Series   Type	MHQ-P	
Status	Production	
Brand	TDK	



	Size	
Length(L)	0.65mm ±0.05mm	
Width(W)	0.35mm ±0.05mm	
Thickness   Height	0.35mm ±0.05mm	
Recommended Land Pattern (A)	0.25mm Nom.	
Recommended Land Pattern (B)	0.30mm Nom.	
Recommended Land Pattern (C)	0.30mm Nom.	

	Electrical Characteristics	
Inductance	1.3nH ±0.1nH at 500MHz	
Rated Current	800mA	
DC Resistance [Typ.]	60mΩ	
DC Resistance [Max.]	100mΩ	
Self Resonant Frequency [Min.]	10GHz	
Self Resonant Frequency [Typ.]	20GHz	
Q [Min.]		
Q [Typ.]		

	Other
Operating Temp. Range (Including Self-Temp. Rise)	-55 to 125°C
Soldering Method	Reflow
AEC-Q200	YES
Packing	Punched (Paper)Taping [180mm Reel, Tape width 8mm]
Package Quantity	15000pcs
Weight	0.0002g

 $<sup>!\ \</sup>mbox{lmages}$  are for reference only and show exemplary products.

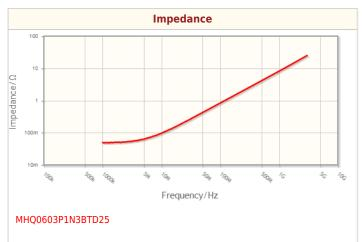
<sup>!</sup> This PDF document was created based on the data listed on the TDK Corporation website.

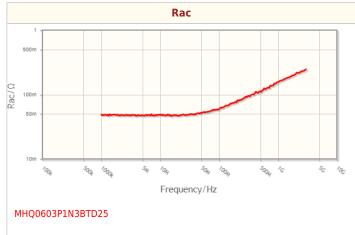
<sup>!</sup> All specifications are subject to change without notice.

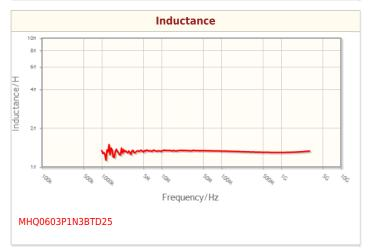
RoHS Reach Halogen Free Pb Free

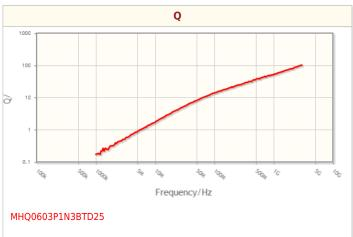


## Characteristic Graphs(This is reference data, and does not guarantee the products characteristics.)







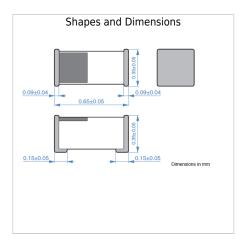


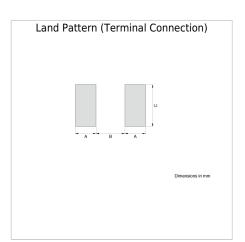
<sup>!</sup> Images are for reference only and show exemplary products.

<sup>!</sup> This PDF document was created based on the data listed on the TDK Corporation website.

<sup>!</sup> All specifications are subject to change without notice.

## **Associated Images**





 $<sup>!\ \</sup>mbox{Images}$  are for reference only and show exemplary products.

<sup>!</sup> This PDF document was created based on the data listed on the TDK Corporation website.

<sup>!</sup> All specifications are subject to change without notice.