RoHS Reach Halogen Free Pb Free



## MHQ0603P1N4STD25

Applications	Automotive Grade
Feature	AEC-Q200 AEC-Q200  Multilayer Multilayer
	Non-Mag Core Non-Magnetic Core (Dielectric Ceramic)  Super High Q Super High Q
Series   Type	MHQ-P
Status	Production
Brand	TDK



9	Size
Length(L)	0.65mm ±0.05mm
Width(W)	0.35mm ±0.05mm
Thickness   Height	0.35mm ±0.05mm
Recommended Land Pattern (A)	0.25mm Nom.
Recommended Land Pattern (B)	0.30mm Nom.
Recommended Land Pattern (C)	0.30mm Nom.

Electrical Characteristics		
Inductance	$1.4$ nH $\pm 0.3$ nH at $500$ MHz	
Rated Current	800mA	
DC Resistance [Typ.]	60mΩ	
DC Resistance [Max.]	100mΩ	
Self Resonant Frequency [Min.]	10GHz	
Self Resonant Frequency [Typ.]	18.6GHz	
Q [Min.]		
Q [Typ.]		

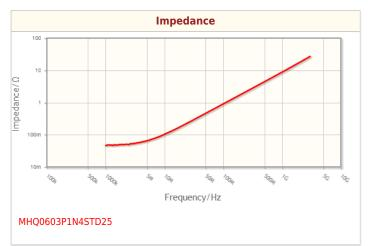
Other			
Operating Temp. Range (Including Self-Temp. Rise)	-55 to 125°C		
Soldering Method	Reflow		
AEC-Q200	YES		
Packing	Punched (Paper)Taping [180mm Reel, Tape width 8mm]		
Package Quantity	15000pcs		
Weight	0.0002g		

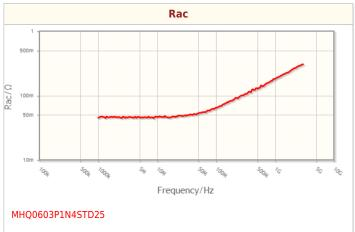
 $<sup>!\ \</sup>mbox{Images}$  are for reference only and show exemplary products.

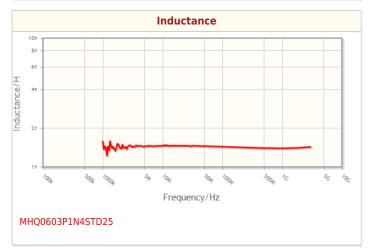
<sup>!</sup> This PDF document was created based on the data listed on the TDK Corporation website.

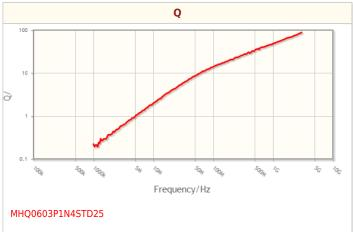
<sup>!</sup> All specifications are subject to change without notice.

## Characteristic Graphs(This is reference data, and does not guarantee the products characteristics.)







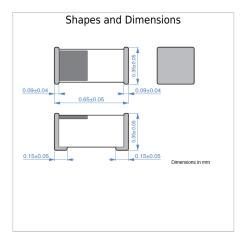


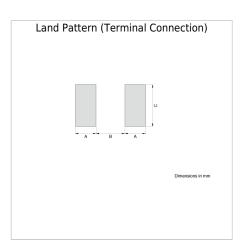
<sup>!</sup> Images are for reference only and show exemplary products.

<sup>!</sup> This PDF document was created based on the data listed on the TDK Corporation website.

<sup>!</sup> All specifications are subject to change without notice.

## **Associated Images**





 $<sup>!\ \</sup>mbox{Images}$  are for reference only and show exemplary products.

<sup>!</sup> This PDF document was created based on the data listed on the TDK Corporation website.

<sup>!</sup> All specifications are subject to change without notice.