



Micro Commercial Components 20736 Marilla Street Chatsworth CA 91311

Phone: (818) 701-4933 Fax: (818) 701-4939

# MT3504A THRU MT3516A

### **Features**

- Glass Passivated Die Construction
- General purpose 3 phase bridge rectifier applications
- High Surge Current Capability
- Lead Free Finish/Rohs Compliant (Note1) ("P"Suffix designates Compliant. See ordering information)
- Epoxy meets UL 94 V-0 flammability rating
- Moisture Sensitivity Level 1

## **Maximum Ratings**

- Operating Temperature: -40°C to +150°C
  Storage Temperature: -40°C to +150°C
- Maximum Thermal Resistance: 1.3°C/W Junction to case

MCC Part Number	Peak Repetitive Reverse Voltage
MT3504A	400V
MT3506A	600V
MT3508A	800V
MT3510A	1000V
MT3512A	1200V
MT3514A	1400V
MT3516A	1600V

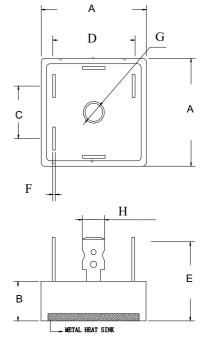
### Electrical Characteristics @ 25°C Unless Otherwise Specified

Average Forward Current	I <sub>F(AV)</sub>	35.0A	T <sub>C</sub> = 55℃
Forward Surge Current(Nonrepetitive)	I <sub>FSM</sub>	400A	60Hzsine wave,1cycle,
Peak Forward Voltage	$V_{FM}$	1.2V	I <sub>FM</sub> =12A <sub>PK</sub> ,Pulse measurement,Rating of per diode
Peak Reverse Current	I <sub>RRM</sub>	10μΑ	Pulse measurement Rating of per diode
Current Squared Time	l²t	660A <sup>2</sup> S	1ms <t<8.3ms diode<="" of="" per="" rating="" td=""></t<8.3ms>
Dielectric Strength	Vdis	2KV 2.5KV	AC 1min,Terminals to case AC 1min,Terminals to case

 ${\bf Notes: 1. High\ Temperature\ Solder\ Exemption\ Applied, see\ EU\ Directive\ Annex\ Notes\ 7.}$ 

# 35 Amp Three Phase Bridge Rectifier 400 to 1600 Volts

## **MT-35A**



DIMENSIONS						
	INCHES		MM			
DIM	MIN	MAX	MIN	MAX	NOTE	
Α	1.110	1.134	28.20	28.80		
В	.354	.394	9.0	10.0		
С	.610	.650	15.5	16.5		
D	.948	.988	24.10	25.10		
Е	.944		25	.00		
F	.029	.033	0.75	0.85		
G	.193		4	.9		
Н	.244	.251	6.20	6.40		



### **■** Characteristics(Typical)

0 '

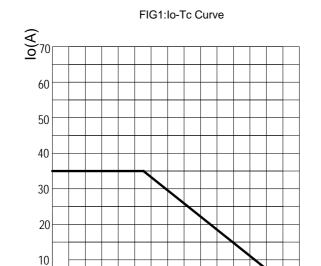


FIG2: Surge Forward Current Capadility

400

400

1 2 5 10 20 50 100

Number of Cycles

FIG3:Instantaneous Forward Voltage

100

150 **Tc(°**C)

50

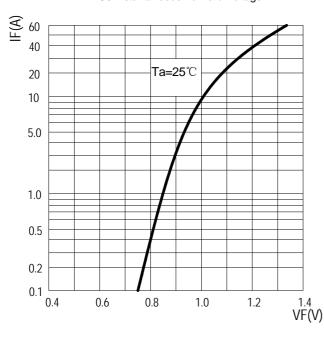
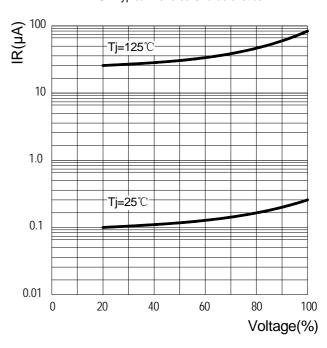


FIG4: Typical Reverse Characteristics





#### **Ordering Information:**

Device	Packing
Part Number-BP	Bulk: 50PCS/BOX:500PCS/CTN

#### \*\*\*IMPORTANT NOTICE\*\*\*

**Micro Commercial Components Corp.** reserves the right to make changes without further notice to any product herein to make corrections, modifications, enhancements, improvements, or other changes. **Micro Commercial Components Corp.** does not assume any liability arising out of the application or use of any product described herein; neither does it convey any license under its patent rights, nor the rights of others. The user of products in such applications shall assume all risks of such use and will agree to hold **Micro Commercial Components Corp.** and all the companies whose products are represented on our website, harmless against all damages.

#### \*\*\*LIFE SUPPORT\*\*\*

MCC's products are not authorized for use as critical components in life support devices or systems without the express written approval of Micro Commercial Components Corporation.

#### \*\*\*CUSTOMER AWARENESS\*\*\*

Counterfeiting of semiconductor parts is a growing problem in the industry. Micro Commercial Components (MCC) is taking strong measures to protect ourselves and our customers from the proliferation of counterfeit parts. MCC strongly encourages customers to purchase MCC parts either directly from MCC or from Authorized MCC Distributors who are listed by country on our web page cited below. Products customers buy either from MCC directly or from Authorized MCC Distributors are genuine parts, have full traceability, meet MCC's quality standards for handling and storage. MCC will not provide any warranty coverage or other assistance for parts bought from Unauthorized Sources. MCC is committed to combat this global problem and encourage our customers to do their part in stopping this practice by buying direct or from authorized distributors.