

IRED

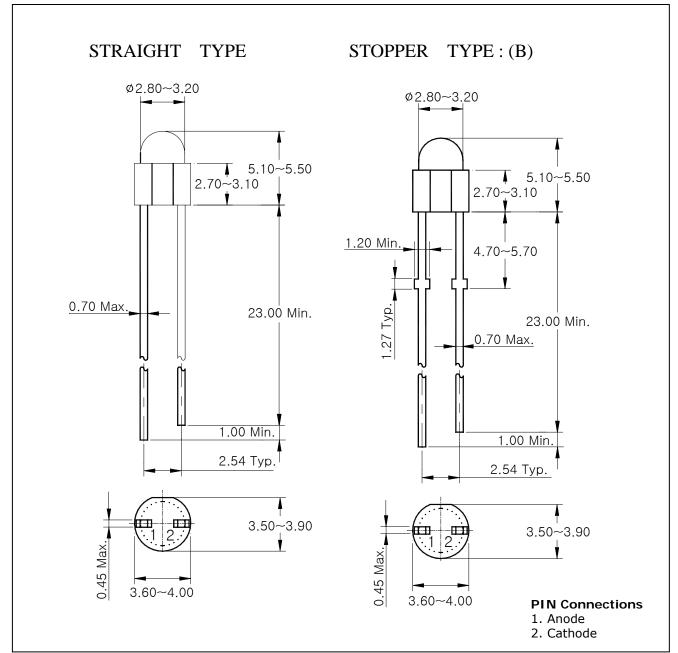
Features

- Colorless transparency lens type
- \$\phi 3mm(T-1) all plastic mold type
- Low power consumption
- High radiant intensity

Applications

• Light source for remote control devices (This device should be only used at non- repetitive pulse mode)

Outline Dimensions unit: mm



KSD-O2B044-002

Absolute Maximum Ratings

(Ta=25°C)

Characteristic	Symbol	Rating	Unit
Power dissipation	P _D	145	mW
*1Forward current	${ m I}_{\sf F}$	100	mA
* ² Peak forward current	I_{FP}	1	Α
Reverse voltage	V_R	4	V
Operating temperature range	T _{opr}	-25~85	$^{\circ}$
Storage temperature range	T _{stg}	-30~100	$^{\circ}$
*3Soldering temperature	T _{sol}	260 $^{\circ}$ for 10 seconds	

^{*1.} Avoid operating under continuous bias

Electrical / Optical Characteristics

 $(Ta=25^{\circ}C)$

Characteristic	Symbol	Test Condition	Min.	Typ.	Max.	Unit
Forward voltage	V_{F}	$I_F = 50mA$	-	1.3	1.5	V
Radiant intensity	${ m I}_{ m E}$	$I_F = 50mA$	12	25	-	mW/Sr
Peak wavelength	λ_{P}	$I_F = 50mA$	-	950	-	nm
Spectrum bandwidth	Δ_{λ}	$I_F = 50mA$	-	50	-	nm
Reverse current	I_{R}	$V_R=4V$	-	-	10	uA
* ⁴ Half angle	$\theta^1/_2$	$I_F = 50mA$	-	±22	-	deg

^{*4.} θ 1/2 is the off-axis angle where the luminous intensity is 1/2 the peak intensity

KSD-O2B044-002 2

^{*2.}Duty ratio = 1/100, Pulse width = 0.1ms

^{*3.}Keep the distance more than 2.0mm from PCB to the bottom of IRED package

Characteristic Diagrams

Fig. 1 I_F - V_F

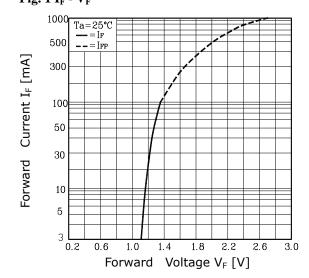


Fig. 2 I_E - I_F

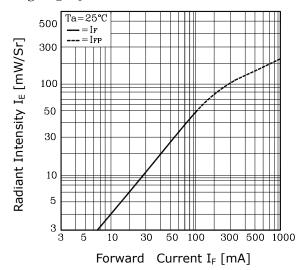


Fig. $3 I_F - Ta$

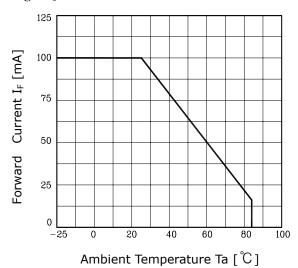


Fig.4 Spectrum Distribution

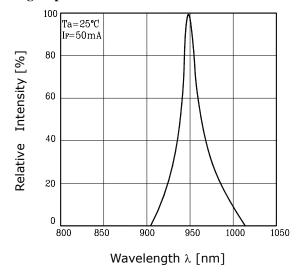
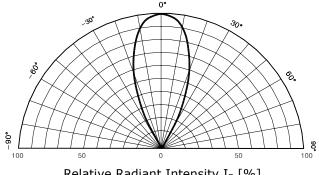


Fig. 5 Radiation Diagram



Relative Radiant Intensity I_E [%]

3 KSD-O2B044-002

The AUK Corp. products are intended for the use as components in general electronic equipment (Office and communication equipment, measuring equipment, home appliance, etc.).

Please make sure that you consult with us before you use these AUK Corp. products in equipments which require high quality and / or reliability, and in equipments which could have major impact to the welfare of human life(atomic energy control, airplane, spaceship, transportation, combustion control, all types of safety device, etc.). AUK Corp. cannot accept liability to any damage which may occur in case these AUK Corp. products were used in the mentioned equipments without prior consultation with AUK Corp..

Specifications mentioned in this publication are subject to change without notice.