Five-Line ESD Protection Array

STE0515

Working voltage 5V

DESCRIPTION

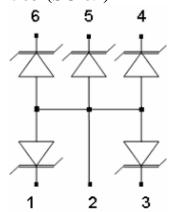
The STE0515 are designed by TVS device that is to protect sensitive electronics from damage or latch-up due to ESD. They are designed for use in applications where board space ia at a premium.

STE0515 will protect up to five lines, and may be used on lines where the signal polarities swing above and below ground.

STE0515 offer desirable characteristics for board level protection including fast response time, low operating and clamping voltage without device degradation.

STE0515 may be used to meet the immunity requirements of IEC 61000-4-2, level 4. The small SOT-563 package makes them ideal for use in portable electronics such as cell phone, PDA's, notebook computers, digital cameras and MP3.

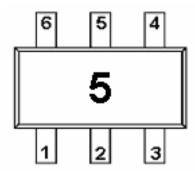
PIN CONFIGURATION SOT-563 (SC-89)



FEATURE

- Transient protection for data lines to IEC 61000-4-2 (ESD) +/- 15kV (air), +/-8KV (contect)
 IEC 61000-4-4 (EFT) 40A (5/50ns)
- Protects five I/O lines
- Working voltage : 5V
- Low leakage current
- Low operating and clamping voltages

PART MARKING





STANSON TECHNOLOGY

120 Bentley Square, Mountain View, Ca 94040 USA TEL: (650) 9389294 FAX: (650) 9389295

Five-Line ESD Protection Array

STE0515

Working voltage 5V

OREDRING INFORMATION

Part Number	Package		
STE0515D52RG	SOT-563		

STE0515D52RG: Tape Reel; Pb-Free

ABSOULTE MAXIMUM RATINGS (Ta = 25 Unless otherwise noted)

Parameter	Symbol	Typical	Unit
Peak Pulse Power (tp=8/20 us)	Ppk	250	W
Maximum Peak Pulse Currint (tp=8/20us)	Ipp	7	A
ESD per ICE 61000-4-2 (Air)	Vpp	+/-15	KV
ESD per ICE 61000-4-2 (Contact)	Vpp	+/-8	KV
Operating Junction Tempreature	Tj	-55~150	
Storgae Temperature Range	Tstg	-55~150	
Lead Soldering Temperature	$T_{ m L}$	260(10sec)	

ELECTRICAL CHARACTERISTICS (Ta = 25 Unless otherwise noted)

Parameter	Symbol	Conditions	Min	Тур	Max	Unit
Reverse Stand-Off Voltage	V_{RWM}				5	V
Reverse Breakdown Voltage	V_{BR}	It=1mA	6		8.5	V
Reverse Leakage Current	I_R	V _{RWM} =5V, T=25		0.01	1	uA
Reverse Leakage Current	I_R	V _{RWM} =3V, T=25		0.01	0.5	uA
Clamping Voltage	$V_{\rm C}$	Ipp=1A, tp=8/20us			11.5	V
Clamping Voltage	$V_{\rm C}$	Ipp=7A, tp=8/20us			15	V
Junction Capacitance	Cj	Between I/O Pin and GND		20	30	pF
		$V_R=0V$, f 1MHz				



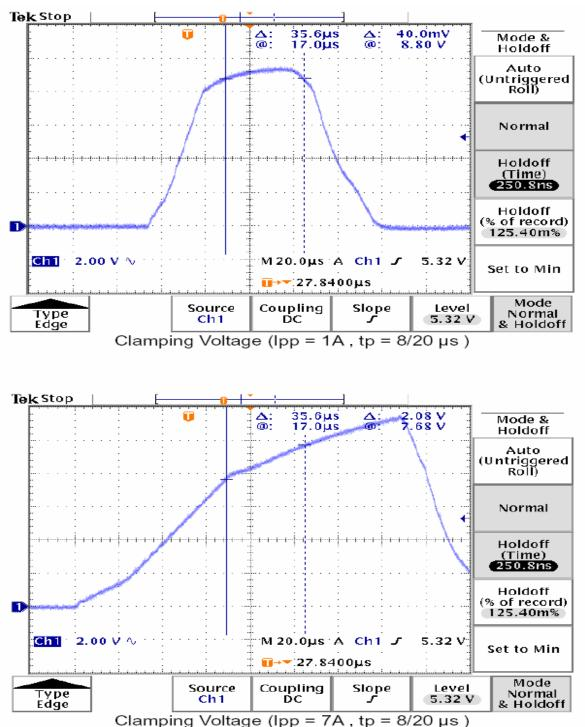
STANSON TECHNOLOGY

120 Bentley Square, Mountain View, Ca 94040 USA

TEL: (650) 9389294 FAX: (650) 9389295

Working voltage 5V

TYPICAL CHARACTERISTICS





STANSON TECHNOLOGY

120 Bentley Square, Mountain View, Ca 94040 USA TEL: (650) 9389294 FAX: (650) 9389295

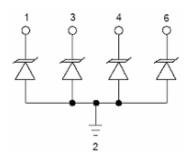
Working voltage 5V

APPLICATION NOTE

Device Connection for Protection of Five Data Lines

STE0515 is designed to protect up to five data lines. The device is connected as follows:

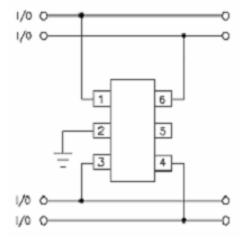
1. The TVS protection of five I/O lines is achieved by connecting pins 1,3, 4, 6 to the data lines. Pin 2 is connected to ground. The ground connection should be made directly to the ground plane for best results. The path length is kept as short as possible to reduce the effects of parasitic inductance.



Circuit Board Layout Recommendations for Suppression of ESD

Good circuit board layout is critical for the suppression of ESD induced transients. The following guidelines are recommended:

- 1. Place the TVS near the input terminals or connectors to restrict transient coupling.
- 2. Minimize the path length between the TVS and the protected line.
- 3. Minimize all conductive loops including power and ground loops.
- 4. The ESD transient return path to ground should be kept as short as possible.
- 5. Never run critical signals near board edges
- 6. Use ground planes whenever possible.





STANSON TECHNOLOGY

120 Bentley Square, Mountain View, Ca 94040 USA

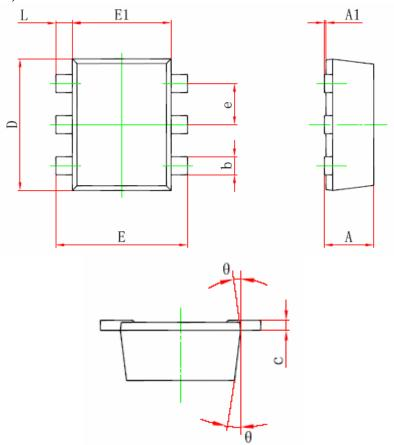
TEL: (650) 9389294 FAX: (650) 9389295

Five-Line ESD Protection Array

STE0515

Working voltage 5V

SOT-563 (SC-89) PACKAGE OUTLINE



Symbol	Dimensions in Millimeters		Dimensions in Inches	
	Min.	Max,	Min.	Max.
A	0. 525	0.600	0.021	0.024
A1	0.000	0.050	0.000	0.002
е	0. 450	0.550	0.018	0.022
С	0.090	0.160	0.004	0.006
D	1.500	1.700	0.059	0.067
b	0.170	0. 270	0.007	0.011
E1	1.100	1.300	0.043	0.051
Е	1.500	1.700	0.059	0.067
L	0.100	0.300	0.004	0.012
9	7 °F	REF.	7 °F	REF.



STANSON TECHNOLOGY

120 Bentley Square, Mountain View, Ca 94040 USA

TEL: (650) 9389294 FAX: (650) 9389295